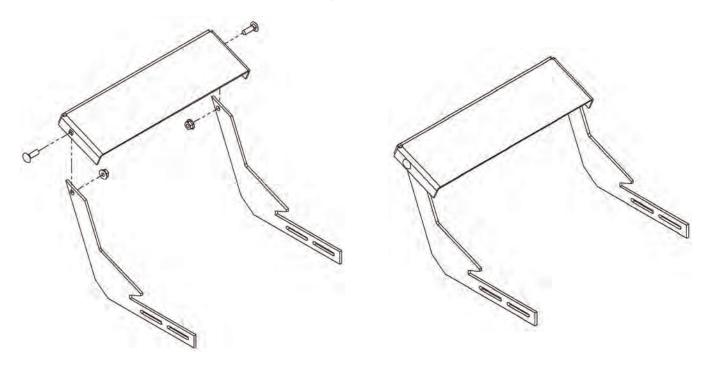
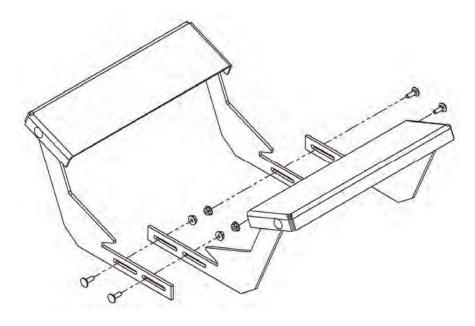
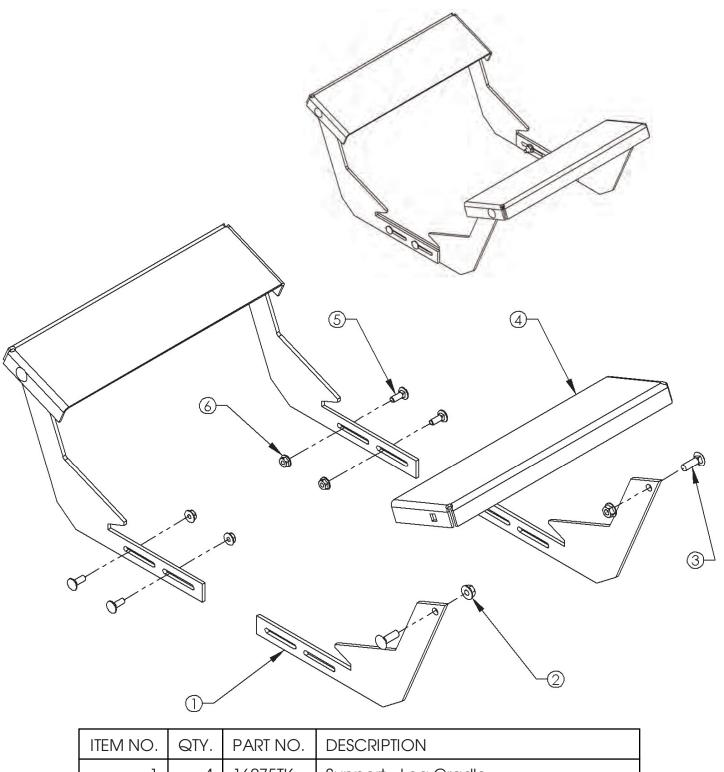
LOG CRADLE 16277



- Step 1: Assemble one half of the cradle as shown above.
- Step 2: Repeat step one to assemble the other half.
- Step 3: Assemble the two halves as shown below.



Please see reverse side for complete parts list.



ITEM NO.	QTY.	PART NO.	DESCRIPTION
1	4	16275TK	Support - Log Cradle
2	4	NB170	Nut - Serrated Flange 5/16-18
3	4	10197	Bolt - Carriage 5/16-18 X 1
4	2	16276TK	Plate - Table Log Cradle
5	4	10547	Bolt - Carriage 1/4-20 X 3/4
6	4	NB524	Nut - Serrated Flange 1/4-20