

PROLECT & BEAUTIFY



A complete system for completing the job



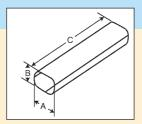
LINE-HIDE Lineset Cover System

PRODUCT INFORMATION & SPECIFICATIONS



Weight

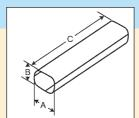




Product	A	В	С	D	E	(ounces)		
Split Line Tube (PVC)								
CD-60	2-1/4	2-5/16	78-3/4			38.8		
CD-75	2-15/16	2-7/16	78-3/4			44.1		
CD-100	3-7/8	2-11/16	78-3/4			64.2		
CD-140	5-7/16	3-1/16	78-3/4			73.4		

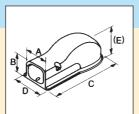
Dimensions (in inches)





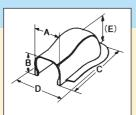
Split Line Tube (ASA)						
DD-60	2-1/4	2-5/16	78-3/4	38.8		
DD-75	2-15/16	2-7/16	78-3/4	44.1		
DD-100	3-7/8	2-11/16	78-3/4	64.2		
DD-140	5-7/16	3-1/16	78-3/4	73.4		





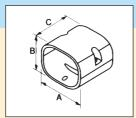
Wall Cover/Inlet							
NW-60	2-9/16	2-9/16	7-7/8	3-1/16	3-3/16	6.3	
NW-75	3-1/4	2-11/16	8-1/4	3-11/16	3-1/4	7.9	
NW-100	4-3/16	2-15/16	9-1/8	4-11/16	3-3/4	10.6	
NW-140	5-3/4	3-3/8	11-1/4	6-1/4	4-1/8	16.2	





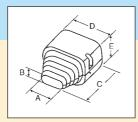
Simple Wall Cover								
NY-60	2-9/16	2-9/16	7-7/8	3-1/16	3-3/16	6.3		
NY-75	3-1/4	2-11/16	8-1/4	3-11/16	3-1/4	7.9		
NY-100	4-3/16	2-15/16	9-1/8	4-11/16	3-3/4	10.6		
NY-140	5-3/4	3-3/8	11-1/4	6-1/4	4-1/8	16.2		





Socket/Coupling joins two pieces of tubing							
NS-60	2-9/16	2-9/16	3-1/8	2.5			
NS-75	3-1/4	2-11/16	3-1/8	2.8			
NS-100	4-3/16	2-15/16	3-1/8	3.5			
NS-140	5-3/4	3-3/8	3-1/8	4.8			

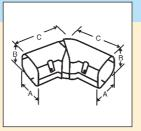




End Sock lineset c	•		to acco	mmoda	ite various	
NR-60	2-1/16	1-3/16	3-7/8	2-9/16	2-9/16	2

NR-60	2-1/16	1-3/16	3-7/8	2-9/16	2-9/16	2.3	
NR-75	2-1/16	1-3/16	3-7/8	3-1/4	2-11/16	2.8	
NR-100	2-1/16	1-3/16	4-1/2	4-3/16	2-15/16	4.1	
NR-140	2-1/16	1-3/16	5-5/8	5-3/4	3-3/8	7.1	

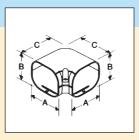




Universal Elbow (Horizontal) adjustable 45° to 90°

NX-75	3-1/4	2-11/16	6	7.6
NX-100	4-3/16	2-15/16	7-5/8	11.6
NX-140	5-3/4	3-3/8	9-3/4	17.6

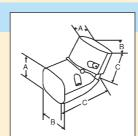




90° Elbow (Horizontal)

NE-60	2-9/16	2-9/16	4-11/16	4.8
NE-75	3-1/4	2-11/16	5-9/16	6.3
NE-100	4-3/16	2-15/16	6-5/16	8.5
NE-140	5-3/4	3-3/8	7-7/8	13.0



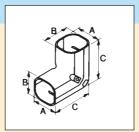


Universal Elbow (Vertical) adjustable 45° to 90°

NZ-60	2-9/16	2-9/16	4-5/8	5.3
NZ-75	3-3/8	2-11/16	4-13/16	6.0

Reversible for inside or outside corner




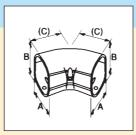


90° Elbow (Vertical)

NC-60	2-9/16	2-9/16	4-3/4	5.3
NC-75	3-1/4	2-11/16	4-7/8	6.0
NC-100	4-3/16	2-15/16	5-5/16	8.5
NC-140	5-3/4	3-3/8	5-7/8	11.6

Reversible for inside or outside corner

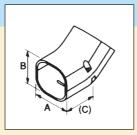




45° Elbow (Horizontal)

2-9/16	2-9/16	2-11/16	3.4
3-1/4	2-11/16	2-15/16	3.9
4-3/16	2-15/16	3-5/16	5.3
5-3/4	3-3/8	4-3/16	8.5
	3-1/4 4-3/16	3-1/4 2-11/16 4-3/16 2-15/16	3-1/4 2-11/16 2-15/16 4-3/16 2-15/16 3-5/16



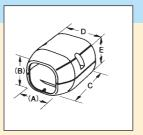


45° Elbow (Vertical)

NU-60	2-9/16	2-9/16	2-5/8	3.4
NU-75	3-1/4	2-11/16	2-13/16	4.2
NU-100	4-3/16	2-15/16	3-1/4	5.3
NU-140	5-3/4	3-3/8	3-11/16	8.3

Reversible for inside or outside corner

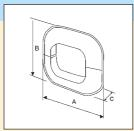




Variant Socket	/Poducor	(Head to	ohango i	cize of tube	Ň
variant Socket	/ Reducer ((USEA LO (change:	Size of tube	,

NJ-60/75	2 3/4	2-11/16	3-1/8	3-1/4	2-11/16	2.8	
NJ-75/100	3 3/8	2-13/16	3-1/8	4-3/16	2-15/16	3.7	
NJ-100/140	4-1/2	3-1/16	3-1/8	5-3/4	3-3/8	4.8	

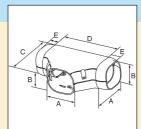




Wall Entry Fittin	٤
-------------------	---

NK-60	4-5/16	4-5/16	5/8	2.4
NK-75	4-15/16	4-1/2	5/8	2.7
NK-100	6-7/8	5-11/16	5/8	4.5
NK-140	8-11/16	7-1/16	5/8	6.7





T-Joint

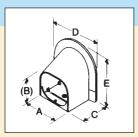
NT-75	3-1/4	2-11/16	4-3/4	6-5/16	1	8.0
NT-100	4-3/16	2-15/16	6-5/16	8-7/16	1-3/8	10.6
NT-140	5-3/4	3-3/8	7-7/8	10	1-3/8	16.4

NT-75 suppplied with 2 Reducing Adaptors (75>60)

NT-100 suppplied with 4 Reducing Adaptors: 2 - (100>60) & 2 - (100>75)

NT-140 suppplied with 2 Reducing Adaptors (140>100)

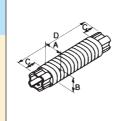




Corner Cap/Soffit Entry Fitting

NA-60	2-5/8	2-9/16	2-5/8	4-1/8	4-5/16	3.2	
NA-75	3-5/16	2-3/4	2-5/8	4-7/8	4-15/16	3.5	
NA-100	4-5/16	3	2-5/8	5-7/8	5-1/2	4.6	
NA-140	5-13/16	3-3/8	2-5/8	7-7/16	6-1/8	5.5	





Flexible Joint (Polypropylene material) available in nominal 2-foot and 3-foot lengths

NF-60	2-5/16	2-3/8	2-3/8	21-5/8	4.1
NF-60M	2-5/16	2-3/8	2-3/8	39-3/8	10.2
NF-75	3	2-1/2	2-3/8	21-5/8	4.8
NF-75M	3	2-1/2	2-3/8	39-3/8	12.3
NF-100	4	2-3/4	2-15/16	31-1/2	12.7
NF-140	5-1/2	3-1/8	3-1/8	39-3/8	20.8





Saddle Band

NV-S	11-13/16	0.0
NV-L	14-3/16	0.0

NV-L for 100 and 140; NV-S for 60 and 75

Base snaps into track in line tube to hold lineset in place.



LINE-FIDE Lineset Cover System

Put a professional
finish on air
conditioning
installation with an
easy-to-install
modular system
that beautifies
exteriors and
protects linesets,
drainlines, and

wiring.

- Available in four sizes $-2^{1}/4^{\circ}$, 3°, 4°, and 6° tubes.
- Snap-on covers and a full selection of couplings, elbows, T-joints, caps, and more for any application, complex or simple.
- High-quality PVC with UV inhibitors for outdoor service in all weather conditions.
- Can be painted with most house paints to match exterior decors.
- Not just for HVAC. Hide any exterior cabling, piping, or wiring.
- Use it indoors, too! Meets UL94v-0 for interior applications.

Line-Hide Specifications:

Material	Weather resistant, UV stabilized, ASA/PVC/ABS/Poly/			
Temperature Range	PVC: -4°F to 140°F ASA: -4°F to 194°F			
Fire Rating	PVC/ABS meets UL94v-0, Poly/PE meets UL94HB			
Weather Resistance	Pass 2,000 hour test to JIS DO 205 Standard			
Standard Color	lvory			
Mounting	Molded in mounting screw locations			
Assembly Screws	Stainless Steel			

Limited Warranty

Mitsubishi Electric & Electronics USA, Inc. warrants to the original consumer purchaser of a Line-Hide product that it will replace any part which fails due to a manufacturing defect within one year from the date of original purchase. This warranty covers only replacement of the product itself with the owner paying all other costs, including labor, mileage, and transportation.

To make a warranty claim, contact your installer, or contact Mitsubishi Electric & Electronics USA, Inc., at **678/376-2900**, fax **678/376-2890**. You must present proof of purchase to make a claim.

WHAT IS NOT COVERED:

Conditions and damages resulting from improper installation, delivery, or maintenance.

Misuse, abuse, accidents, or unreasonable use of product.

The cost of service to correct installation errors.

Consequential or incidental damages sustained by any person as a result of any breach of this warranty.

THIS WARRANTY IS NON-TRANSFERABLE AND IS THE ONLY WARRANTY PROVIDED. ALL OTHER WARRANTIES, INCLUDING THE IMPLIED WARRANTIES OF MERCHANTABILITY AND FITNESS FOR A PARTICULAR PURPOSE, ARE EXPRESSLY DISCLAIMED.

THIS WARRANTY GIVES YOU SPECIFIC LEGAL RIGHTS. HOWEVER, YOU MAY HAVE OTHER RIGHTS WHICH MAY VARY FROM STATE TO STATE. SOME STATES DO NOT ALLOW LIMITATION ON IMPLIED WARRANTIES OR EXCLUSION OF CONSEQUENTIAL DAMAGES; THEREFORE THESE RESTRICTIONS MAY NOT APPLY TO YOU.



3400 Lawrenceville Suwanee Rd. • Suwanee, GA 30024

phone 678/376-2900 • fax 678/376-2890 • E-mail line-hide@hvac.mea.com • www.line-hide.com

© 2005 Mitsubishi Electric