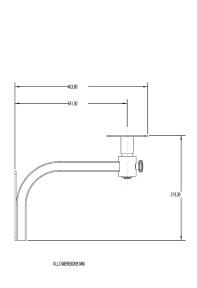
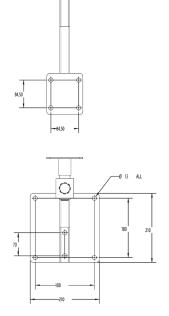
## **FEATURES**

- · Easily and safely mount your hose reel to the wall
- Built in plate swivel with ball bearing allows smooth complete rotation
- Lock on plate keeps your hose reel from rotating when you don't want it to
- Powder coated all steel construction for durability, strength and lasting protection.

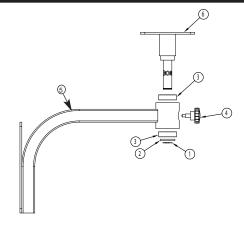


## **DIMENSIONS**





## **PARTS LIST**



| ltem | Part Number | Description         | Qty |
|------|-------------|---------------------|-----|
| 1    | 2202024     | Snap Ring           | 1   |
| 2    | 2203411     | Washer              | 1   |
| 3    | 2640020     | Bearing             | 2   |
| 4    | 2660232     | Knob                | 1   |
| 5    | 2103238     | Assembly, Support   | 1   |
| 6    | 2103239     | Assembly, Sub, Stem | 1   |
|      |             |                     |     |



