

SUBMITTAL ASU12RLF1



Inverter Driven Heat Pump		12,000 BTU Wall Mount Ty		
Job Name				
Location	Date			
Engineer	Approval			
Submitted To	Construction			
Submitted By	Unit No			
Reference	Drawing No			

PRODUCT FEATURES

Wireless remote controller Auto | Cool | Dry | Fan | Heat modes 24 Hr. timer Powerful mode Cold prevention Auto Restart



MODEL NUMBERS				
Indoor Unit				ASU12RLF1
Nominal Capacity				12,000
LINESET REQUIREMEN	VTS			,
Connection Method				Flare
Liquid	in (mm)	Ø 1/4 (Ø 6.35)		
Gas	in (mm)	Ø 3/8 (Ø 9.52)		
Drain hose	Material	PP+HDPE		
	in	Ø 9/16(I.D.), Ø 5/8 to Ø 11/16(O.D.)		
	mm	Ø 13.8(I.D.), Ø 15.8 to Ø 16.7(O.D.)		
INDOOR DIMENSIONS	& WEIGHT		, , , ,	
Net (H × W × D)	:- ()	10	10-9/16 × 33-1/16 × 8 (268 × 840 × 203)	
Gross (H × W × D)	in (mm)	10-5/8 × 34-13/16 × 14-3/4 (270 × 884 × 336)		
Net Weight	lb (lea)			19 (8.5)
Gross Weight	— lb (kg)	23 (10.5)		
ELECTRICAL SPECIFIC	ATIONS			
Voltage/Frequency/Ph	ase			208/230 V ~ 60 Hz
Available Voltage Range			187–253 V	
Running Current		A		0.19
Input Power		W		22
SOUND PRESSURE				
		HIGH		40
Indoor Unit -	CI:	MED		36
	Cooling	LOW		30
		QUIET	4D (V)	21
		HIGH	dB (A)	40
		MED		36
	Heating	LOW		31
		QUIET		22
FAN DATA				
		HIGH		388 (660)
	Cooling	MED		330 (560)
		LOW		265 (450)

QUIET

HIGH

MED

LOW

QUIET

CFM (m3/h)





7 Year Compressor, 5 Year Parts out-of-the-box Warranty



10 Year Compressor, 10 Year Parts Warranty when registered within 60 days of installation in a residence



12 Year Compressor, 12 Year Parts Warranty when registered within 60 days of installation in a residence, and installed by a Fujitsu Elite contractor

ENCLOSURE		
Enclosure	Material	Polystyrene
	Color	White
ACCESSORIES		
UTY-TTRXZ1		24V Thermostat Interface
UTY-XCBXZ2		Interface Kit
UTY-RNNUM		Wired Remote
UTY-RVNUM		Wired Remote w/backlight
UTY-RSNUM		Simple Remote
UTY-XWZXZ5		Dry Contact Wire Kit
FJ-RC-WIFI-1NA		Intesis Wired WiFi module
FJ-IR-WIFI-1NA		Intesis IR WiFi module
UTY-TFNXZ2		WiFi Interface Module

Due to continuous product improvements, specifications are subject to change without notice. Please log in to the Fujitsu Portal for the most up-to-date documentation https://connect.fujitsugeneral.com

Effective Date:

Indoor Unit Airflow rate

1/10/2023

Heating

Fujitsu General America, Inc. • 340 Changebrige Rd, Pine Brook, NJ 07058 • Toll Free: (888) 888-3424 • www.fujitsugeneral.com

182 (310)

388 (660)

330 (560)

277 (470)

194 (330)

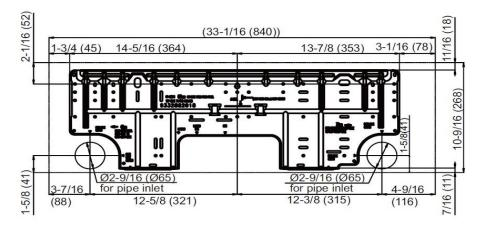




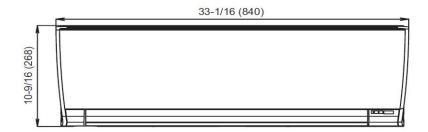
Inverter Driven Heat Pump 12,000 BTU Wall Mount Type

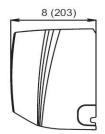
DIMENSIONS:

Units: In. (mm) Wall Bracket Data:



Indoor Unit:





The Fujitsu logo is a worldwide trademark of Fujitsu General Limited. The Airstage logo and name is a worldwide trademark of Fujitsu General Limited and is a registered trademark in Japan, the USA and other countries or areas. Copyright 2022 Fujitsu General America, Inc. Fujitsu's products are subject to continuous improvements. Fujitsu reserves the right to modify product design, specifications and information in this brochure without notice and without incurring any obligations.

Note: Specifications are based on the following conditions:
Cooling: Indoor temperature of 80°F (26.7°C) DB/f5°F (19.4°C) WB, and outdoor temperature of 95°F (35°C) DB/f5°F (23.9°C) WB. Heating: Indoor temperature of 70°F (21.1°C) DB/60°F (15.6°C) WB, and outdoor temperature of 47°F (8.3°C) DB/43°F (6.1°C) WB. Pipe length: 25ft. (7.5m), Height difference: 0ft. (0m) (Outdoor unit – indoor unit).