IMPORTANT! WARRANTY REGISTRATION

Your product is covered by the enclosed Warranty. To complete the Warranty Registration Form go to:

http://www.cranepumps.com/ProductRegistration/

If you have a claim under the provision of the warranty, contact your local Crane Pumps & Systems, Inc. Distributor.

RETURNED GOODS

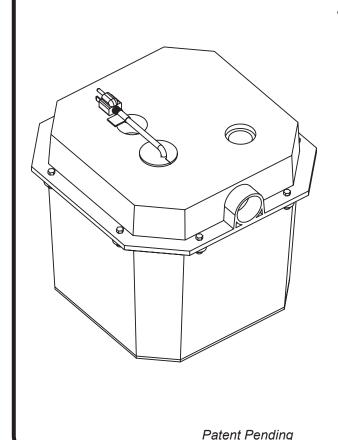
RETURN OF MERCHANDISE REQUIRES A "RETURNED GOODS AUTHORIZATION". CONTACT YOUR LOCAL CRANE PUMPS & SYSTEMS, INC. DISTRIBUTOR.



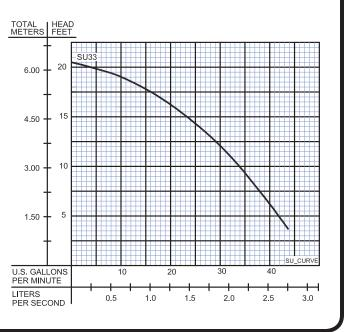
Products Returned <u>Must</u> Be Cleaned, Sanitized,
Or Decontaminated As Necessary Prior To Shipment,
To Insure That Employees Will Not Be Exposed To Health
Hazards In Handling Said Material. All Applicable Laws
And Regulations Shall Apply.

BARNES®

INSTALLATION MANUAL Laundry Tray System



Series: SU33LT 120 Volts, 1 Phase, 60 Hz 1½" NPT, Female



IMPORTANT!

Read all instructions in this manual before operating pump.

As a result of Crane Pumps & Systems, Inc., constant product improvement program, product changes may occur. As such Crane Pumps & Systems reserves the right to change product without prior written notification. This unit was thoroughly tested and carefully packed by manufacturer. Upon acceptance, the carrier assumes responsibility for its safe arrival. Should you receive this unit in a damaged condition, apparent or concealed, claim for damage must be made by you upon the carrier.



A Crane Co. Company

PUMPS & SYSTEMS

420 Third Street Piqua, Ohio 45356 Phone: (937) 778-8947 Fax: (937) 773-7157

www.cranepumps.com

83 West Drive, Brampton Ontario, Canada L6T 2J6 Phone: (905) 457-6223 Fax: (905) 457-2650



Form No. 131785-Rev. C

SAFETY FIRST!

Please Read This Before Installing Or Operating Pump. This information is provided for SAFETY and to PREVENT EQUIPMENT PROBLEMS. To help recognize this information, observe the following



IMPORTANT! Warns about hazards that can result in personal injury or Indicates factors concerned with assembly, installation, operation, or maintenance which could result in damage to the machine or equipment if ignored.

CAUTION! Warns about hazards that can or will cause minor personal injury or property damage if ignored. Used with symbols below.

WARNING! Warns about hazards that can or will cause serious personal injury, death, or major property damage if ignored. Used with symbols



Hazardous fluids can cause fire or explosions. burns or death could result.



Biohazard can cause serious

Amputation

or severe

laceration

can result









Hazardous volt-

age can shock, burn or cause

Extremely hot

can occur on

ous pressure.

injury or prop-

erty damage.

Severe burns

Only qualified personnel should install, operate and repair pump. Any wiring of pumps should be performed by a qualified electrician



WARNING! To reduce risk of electrical shock, pumps and control panels must be properly grounded in accordance with the National Electric Code (NEC) or the Canadian Electrical Code (CEC) and all applicable state, province, local codes and ordinances. Improper grounding voids

WARNING! To reduce risk of electrical shock, always disconnect the pump from the power source before handling or servicing. Lock out power and tag.



WARNING! Operation against a closed discharge valve will cause premature bearing and seal failure on any pump, and

on end suction and self priming pump the heat build may cause the generation of steam with resulting dangerous pressures. It is recommended that a high case temperature switch or pressure relief valve be installed on the pump body.



CAUTION! Never operate a pump with a plug-in type power cord without a ground fault circuit interrupter.



CAUTION! Pumps build up heat and pressure during operationallow time for pumps to cool before handling or servicing.



WARNING! Do not pump hazardous materials (flammable, caustic, etc.) unless the pump is specifically designed and designated to handle them.



CAUTION! Do not block or restrict discharge hose, as discharge hose may whip under pressure



WARNING! Do not wear loose clothing that may become entangled in moving

WARNING! Keep clear of suction and discharge openings. DO NOT insert fingers n pump with power connected.



Always wear eye protection when working on pumps

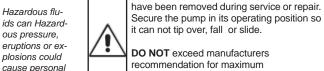
Make sure lifting handles are securely

fastened each time before lifting. DO NOT

operate pump without safety devices in

place. Always replace safety devices that

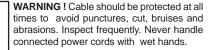




DO NOT exceed manufacturers recommendation for maximum performance, as this could cause the motor to overheat

it can not tip over, fall or slide

DO NOT remove cord and strain relief. DO NOT connect conduit to pump





WARNING! To reduce risk of electrical shock, all wiring and junction connections should be made per the NEC or CEC and applicable state or province and local codes. Requirements may vary depending on usage and location.

WARNING! Submersible Pumps are not approved for use in swimming pools, recreational water installations decorative fountains or any installation where human contact with the pumped fluid is common.

WARNING! Products returned must be cleaned, sanitized, or decontaminated as necessary prior to shipment, to insure that employees will not be exposed to health hazards in handling said material. All Applicable Laws And Regulations Shall



Bronze/brass and bronze/brass fitted pumps may contain lead levels higher than considered safe for potable water systems. Lead is known to cause cancer and birth defects or other reproductive harm. Various government agencies have determined that leaded copper alloys should not be used in potable water applications. For non-leaded copper alloy materials of construction, please contact factory.



Crane Pumps & Systems, Inc. is not responsible for losses, injury, or death resulting from a failure to observe these safety precautions, misuse or abuse of pumps or equipment

Other brand and product names are trademarks or registered trademarks of their respective holders. ® Barnes is a registered trademark of Crane Pumps & Systems, Inc. 2002, 2003, 6/2004, 5/06, 9/06 Alteration Rights Reserved

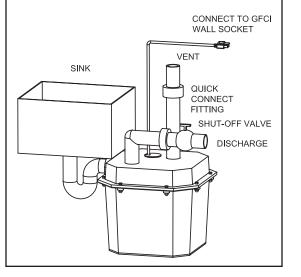
RECOMMENDED INSTALLATION

- 1. LOCATION: This unit is self-contained and is recommended for use beneath a sink or to collect condensate. This unit shall NOT be installed in locations classified as hazardous in accordance with the National Electrial Code (NEC), ANSI/NFPA 70 or the Canadian Electrical Code (CEC). The unit shall be vented in accordance with local plumbing codes. The unit shall be installed on a firm, level surface.
- **2. DISCHARGE:** Discharge pipe should be as short as possible. This unit has a self-contained check valve. No additional check valve is required.
- **3.VENT:** Do not use an automatic plumbing vent device.
- 4. GENERAL: Always disconnect the unit from the electrical power source before handling.

Plug the unit into a CFGI receptacle.

5. TEST OPERATIONS: One cycle of operation should be observed so that any potential problems can be corrected.

TYPICAL INSTALLATION



TROUBLE SHOOTING

CAUTION! Always disconnect the unit from the electrical power source before handling. If the system fails to operate properly, carefully read instructions and perform maintenance recommendations. If operating problems persist, the following chart may be of assistance in identifying and correcting them: MATCH "CAUSE" NUMBER WITH

NOTE: Not all problems and corrections are included.

CORRELATING "CORRECTION" NUMBER.

| PROBLEM | CAUSE | CORRECTION |
|--|--|--|
| Pump will not run | 1. Poor electrical connection, blown fuse, tripped breaker or other interruption of power, improper power supply. 2. Float is damaged, dislocated. 3. Insufficient liquid level. | 1. Check all electrical connections for security. Check for blown fuses, tripped circuit breakers or tripped GFCI outlets. 2. Claim the damage through the carrier and arrange for a replacement unit. 3. Make sure liquid level is at least equal to suggested turn-on point. 4. Recheck all sizing calculations to determine proper pump size. 5. Check discharge line for restrictions, including ice if line passes through or into cold areas. 6. Replace with a new check valve. 7. Open valve. 8. Clean impeller and inlet of any obstruction. 9. Check pump temperature limits & fluid temperature. 10. Replace portion of discharge pipe with flexible connector. 11. Check for leaks around basin inlet and outlets. |
| Pump will not turn off | Float is damaged, dislocated. Excessive inflow or pump not properly sized for application. | |
| Pump hums but does not run | Incorrect voltage Impeller jammed or inlet plugged. | |
| Pump delivers insufficient capacity | 1. Incorrect voltage. 4. Excessive inflow or pump not properly sized for application. 5. Discharge restricted. 6. Check valve stuck. 7. Shut-off valve closed. 8. Impeller jammed or damaged, inlet plugged. | |
| Pump cycles too frequently | 6. Check valve stuck. 11. Clean the basin and inlet of any obstruction. | |
| Pump shuts off and turns on independent of switch, (trips thermal overload protector). CAUTION! Pump may start unexpectedly. Disconnect power supply. | 1. Incorrect voltage. 4. Excessive inflow or pump not properly sized for application. 8. Impeller jammed, damaged, inlet plugged. 9. Excessive water temperature. | |
| Pump operates noisily or vibrates excessively | 5. Discharge restricted. 8. Impeller broken. 10. Piping attachments to building structure too rigid or too loose. | |

BARNES





PROSSER

burks **WEINMAN** **DEMING**[®]

Limited 24 Month Warranty

Crane Pumps & Systems warrants that products of our manufacture will be free of defects in material and workmanship under normal use and service for twenty-four (24) months after manufacture date, when installed and maintained in accordance with our instructions. This warranty gives you specific legal rights, and there may also be other rights which vary from state to state. In the event the product is covered by the Federal Consumer Product Warranties Law (1) the duration of any implied warranties associated with the product by virtue of said law is limited to the same duration as stated herein, (2) this warranty is a LIMITED WARRANTY, and (3) no claims of any nature whatsoever shall be made against us, until the ultimate consumer, his successor, or assigns, notifies us in writing of the defect, and delivers the product and/or defective part(s) freight prepaid to our factory or nearest authorized service station. Some states do not allow limitations on how long an implied warranty lasts, so the above limitation may not apply. THE SOLE AND EXCLUSIVE REMEDY FOR BREACH OF ANY AND ALL WARRANTIES WITH RESPECT TO ANY PRODUCT SHALL BE TO REPLACE OR REPAIR AT OUR ELECTION, F.O.B. POINT OF MANUFACTURE OR AUTHORIZED REPAIR STATION, SUCH PRODUCTS AND/OR PARTS AS PROVEN DEFECTIVE. THERE SHALL BE NO FURTHER LIABILITY. WHETHER BASED ON WARRANTY, NEGLIGENCE OR OTHERWISE. Unless expressly stated otherwise, guarantees in the nature of performance specifications furnished in addition to the foregoing material and workmanship warranties on a product manufactured by us, if any, are subject to laboratory tests corrected for field performance. Any additional guarantees, in the nature of performance specifications must be in writing and such writing must be signed by our authorized representative. Due to inaccuracies in field testing if a conflict arises between the results of field testing conducted by or for user, and laboratory tests corrected for field performance, the latter shall control. RECOMMENDATIONS FOR SPECIAL APPLICATIONS OR THOSE RESULTING FROM SYSTEMS ANALYSES AND EVALUATIONS WE CONDUCT WILL BE BASED ON OUR BEST AVAILABLE EXPERIENCE AND PUBLISHED INDUSTRY INFORMATION. SUCH RECOMMENDATIONS DO NOT CONSTITUTE A WARRANTY OF SATISFACTORY PERFORMANCE AND NO SUCH WARRANTY IS GIVEN.

This warranty shall not apply when damage is caused by (a) improper installation, (b) improper voltage (c) lightning (d) excessive sand or other abrasive material (e) scale or corrosion build-up due to excessive chemical content. Any modification of the original equipment will also void the warranty. We will not be responsible for loss, damage or labor cost due to interruption of service caused by defective parts. Neither will we accept charges incurred by others without our prior written

This warranty is void if our inspection reveals the product was used in a manner inconsistent with normal industry practice and/or our specific recommendations. The purchaser is responsible for communication of all necessary information regarding the application and use of the product. UNDER NO CIRCUMSTANCES WILL WE BE RESPONSIBLE FOR ANY OTHER DIRECT OR CONSEQUENTIAL DAMAGES, INCLUDING BUT NOT LIMITED TO TRAVEL EXPENSES, RENTED EQUIPMENT. OUTSIDE CONTRACTOR FEES, UNAUTHORIZED REPAIR SHOP EXPENSES, LOST PROFITS, LOST INCOME, LABOR CHARGES, DELAYS IN PRODUCTION, IDLE PRODUCTION, WHICH DAMAGES ARE CAUSED BY ANY DEFECTS IN MATERIAL AND/ OR WORKMANSHIP AND/OR DAMAGE OR DELAYS IN SHIPMENT. THIS WARRANTY IS EXPRESSLY IN LIEU OF ANY OTHER EXPRESS OR IMPLIED WARRANTY, INCLUDING ANY WARRANTY OF MERCHANTABILITY OR FITNESS FOR A PARTICULAR PURPOSE.

No rights extended under this warranty shall be assigned to any other person, whether by operation of law or otherwise, without our prior written approval.