





TABLE OF CONTENTS

Manufactured Housing HVAC System Diagrams	Page 1	
Terminology & Definitions	Page 2	
Split System Air Conditioners & Heat Pumps		
AccuCharge® 13 SEER Air Conditioners	Page 3-4	
AccuCharge 14 SEER Air Conditioners	Page 5-6	
AccuCharge 14 SEER Heat Pumps	Page 7-8	
AccuCharge Line Sets and Stubs	Page 9	
Split System Sweat Fit 13 SEER Air Conditioners	Page 11-12	
Split System Sweat Fit 14 SEER Air Conditioners	Page 13-14	
Split System Sweat Fit 14 SEER Heat Pumps	Page 15-16	
Sweat Fit Line Sets & Split Accessories	Page 17	
Split System Accessories	Page 18	
Manufactured Housing Indoor A-Coils		
Tube-In-Fin MH Indoor A-Coils (R-410A)	Page 19-20	
Manufactured Housing Service Coils	Page 21-22	
Manufactured Housing HVAC Accessories		
Thermostats	Page 23	
Retrofit & Replacement Applications	Page 24	
Packaged Systems		
14 SEER Packaged Air Conditioners & Heat Pumps	Page 25-26	
14 SEER Packaged Unit & System Accessories		
Supply & Return Kits Blowers Grilles Flex Duct Backflow Dampers	Page 27-29	
Furnaces-Electric		
RE9 100% AFUE Electric Furnaces	Page 31-32	
RE9 Electric Furnace Accessories	Page 33	
RE9X Electric Furnace Accessories	Page 34	
Furnaces-Fossil Fuels		
RG7 95%+ AFUE Gas Furnaces	Page 35-36	
RG1 80% AFUE Gas Furnaces	Page 37-38	
M5SB 83% AFUE Oil Furnaces	Page 39-40	
RG7, RG1 & M5SB Furnace Accessories	Page 41	
RG1 & M5SB Furnace Accessories	Page 42	
VMC/VMA Series 95% AFUE Gas Furnaces	Page 43-44	
VMC/VMA Gas Furnace Accessories	Page 45	
General HVAC Accessories		
Draft Caps Filters Flashing Dampers Pads Registers Etc.	Page 46-48	
Thermostats	Page 49-51	



A **Revolv Split System** can provide both heating and/or cooling, that is split into two primary sections—outdoor and indoor. A complete HVAC system would consist of an indoor coil attached (installed in a pressurized compartment) to a Furnace/Air Handler installed in the home, and is connected to the outdoor condenser section by a refrigerant line set.



A **Revolv Packaged System** can provide both heating and cooling from one self-contained unit, placed outside of the home. Only air and electric connections must be made to connect the system to the home's prefabricated ductwork.

Terminology and Definitions

AFUE—Annual Fuel Utilization Efficiency wherein the higher the number, the more efficient the unit is rated. The Department of Energy's (DOE) minimum efficiency level is 80%.

Air Handler—This is the indoor section of a split system, also known as a fan coil, which serves to move air through your duct work via a blower motor.

Ambient Temperature—This is the air temperature surrounding the particular piece of equipment.

BTU—British Thermal Unit (Btu). This is the amount of heat required to raise the temperature of one pound of water by one degree Fahrenheit. This is a unit energy, often used in a common expression of air conditioning capacity: Btu/hr, also commonly expressed as Btuh or MBH (x1000 Btu/hr).

Condensing Unit—This is the outdoor section of a split system air conditioning system which cools refrigerant that circulates in the HVAC system. This unit requires periodic cleaning to operate efficiently.

EER—Energy Efficiency Ratio. The Air Conditioning, Heating and Refrigeration Institute standardized this rating, which reports central air conditioning efficiency at 80° F indoor- and 95° F outdoor temperatures. This rating measures steady-state efficiency not accounting for seasonal temperature variation.

Energy Star—HVAC products with the ENERGY STAR symbol are deemed to be environmentally friendly by meeting higher energy efficiency tiers set by the Environmental Protection Agency (EPA) and the Department of Energy (DOE).

Evaporator Coil—The heat transfer device that absorbs heat from the surrounding air to provide comfort cooling; commonly called an "indoor coil" or "A-coil", even though during a heat pump cycle this transfer would occur in the outdoor coil." This element needs periodic cleaning to work efficiently.

Heat Pump—Provides heating and cooling comfort as a split system or as a packaged system. In colder climates, a heat pump can be combined with a furnace, to provide more efficient heating during the spring and fall seasons.

HSPF—Heating Seasonal Performance Factor and indicates the comparative level of a heat pumps' heating efficiency. A higher HSPF number indicates greater efficiency.

HVAC—Heating, Ventilation and Air Conditioning. Occasionally an "R" is used at the end (HVACR) to also include Refrigeration, encompassing all products in this industry.

Latent Heat—is the energy absorbed by or released from a substance during a phase change from a gas to a liquid or a solid or vice versa. If a substance is changing from a solid to a liquid, for example, the substance needs to absorb energy from the surrounding environment in order to spread out the molecules into a larger, more fluid volume. If the substance is changing from something with lower density, like a gas, to a phase with higher density like a liquid, the substance gives off energy as the molecules come closer together and lose energy from motion and vibration. Most closely associated with humidity and a wet-bulb temperature.

Packaged System—Packaged units provide both heating and cooling from one unit that is placed outside the home or business. Packaged units are available in several combinations of fuel sources – gas heat/electric cooling; heat pump; electric heat/electric cooling; oil heat/electric cooling.

Sensible Heat—The energy required to change the temperature of a substance with no phase change. This is what the thermostat and thermometer registers commonly referred to as a dry-bulb temperature, which does not take moisture content into consideration.

SEER—A measurement of the efficiency of cooling products which stands for Seasonal Energy Efficiency Ratio. A higher SEER indicates a higher energy efficiency. SEER rating is generally more important than the size of your air conditioning unit. R in SEER means Rating.

Split System—This describes an air conditioning or heat pump system that is split into two sections – an outdoor section and an indoor section. A typical split system is an air conditioning condensing unit on an equipment pad on the outside of the home with a furnace and air handler inside the home.

Thermocouple/Flame Sensor—Monitoring and safety control devices designed to detect and respond to the presence of heat or a flame.

Thermostat—is a control device located inside your home or office used to set, maintain and control temperature levels. A thermostat will automatically turn on an HVAC system to maintain a preset temperature level and should not be used as a switch. Thermostats must be matched to the type of system used and wired accordingly.

Ton—A measurement of the capacity of an air conditioning system (not weight) equivalent to 12,000 Btuh. 12,000 Btuh is the rate at which energy must be consumed to melt 1 metric-**ton** (weight) of 32°F ice into 32°F water, in 24hrs at standard room conditions.



13 SEER AC AccuCharge® Split Systems

Features and Benefits

New Corner-Post Design with louvered panels that are easily removed for service, while protecting the coils from yard debris and extreme weather.

Improved Composite Drain Pan design has more drainage holes for condensation evacuation and molded stops to prevent coil shifting, all in 1 of 2 standardized footprints.

Corner-post Packaging creates a gap around the entire unit, minimizing pressure on the unit structure and contact with the carton, so your unit arrives safely to the customer.

AccuCharge Systems consist of pre-charged quick-connect equipment and line sets; significantly reducing the time and skill-set necessary to install a system.

Dependable Warranty handled directly by Style Crest's HVAC Warranty Team, offering the most competitive warranty coverage and service, in the industry.

13 SEER can only be installed in the Northern DOE Region



Tube-in-Fin Coil



Cutaway of FitRight™ Fitting



Line Set w/FitRight Fittings



13 SEER AC AccuCharge® Split Systems

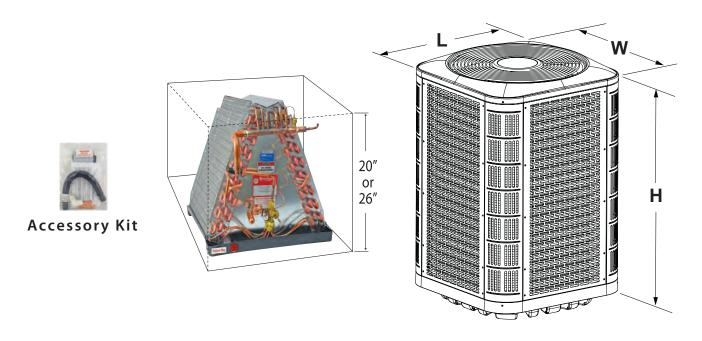
Nominal Tons ¹	Old SKU	Old AHRI Model	New SKU	New AHRI Model	Item Wt.	Ship Wt.	Sound
2	RSC1324	RS6QD-024KA	RSCQ243	RSA1QD4M1RN24K	119 lbs	133 lbs	72 dB
2.5	RSC1330	RS6QD-030KA	RSCQ303	RSA1QD4M1RN30K	122 lbs	136 lbs	72 dB
3	RSC1336	RS6QD-036KA	RSCQ363	RSA1QD4M1RN36K	139 lbs	155 lbs	73 dB
3.5	RSC1342	RS4QD-042KD	RSCQ423	RSA1QD4M1SN42K	172 lbs	193 lbs	78 dB
4	RSC1348	RS4QD-048KC	RSCQ483	RSA1QD4M1SN48K	172 lbs	193 lbs	78 dB

¹⁾ Refer to AHRI listings for actual capacities and performance data.

New SKU	Ship L	Ship W	Ship H	Suction Line Ø	Liquid Line Ø	Item L	Item W	Item H	Min. Pad Size
RSCQ243	27 ½"	27 ½"	27"	3/4 "	3/8"	23 ¾"	23 ¾"	24 ½"	24" x 24"
RSCQ303	27 ½"	27 ½"	31"	3/4 "	3/8"	23 ¾"	23 ¾"	28 ½"	24" x 24"
RSCQ363	27 ½"	27 ½"	31"	3/4 " 2	3/8"	23 ¾"	23 ¾"	28 ½"	24" x 24"
RSCQ423	35 ½"	35 ½"	31"	7/8"	3/8"	31 ¾"	31 ¾"	29 ¼"	32" x 32"
RSCQ483	35 ½"	35 ½"	31"	7/8"	3/8"	31 ¾"	31 ¾"	29 ¼"	32" x 32"

Tube-in-Fin Indoor (Evaporator) A-Coil Matches - TXV

Nominal Tons ¹	Condenser SKU	Coil SKU	AHRI Cert #	Coil H	Min. Cab. H
2	RSCQ243	1836M4A	201841652	18"	20"
2.5	RSCQ303	1836M4A	201841651	18"	20"
3	RSCQ363	1854M4A	201841650	18 ½"	20"
3.5	RSCQ423	1854M4A	201841646	18 ½"	20"
4	RSCQ483	1847M4A	201841642	22 ½"	26"
4	RSCQ483	187848M4A	201974563	19 ½"	20"



Note: A furnace blower upgrade and/or TDR may also be required to achieve the desired output performance.



14 SEER AC AccuCharge® Split Systems

Features and Benefits

New Corner-Post Design with louvered panels that are easily removed for service, while protecting the coils from yard debris and extreme weather.

Improved Composite Drain Pan design has more drainage holes for condensation evacuation and molded stops to prevent coil shifting, all in 1 of 2 standardized footprints.

Corner-post Packaging creates a gap around the entire unit, minimizing pressure on the unit structure and contact with the carton, so your unit arrives safely to the customer.

AccuCharge Systems consist of pre-charged quick-connect equipment and line sets; significantly reducing the time and skill-set necessary to install a system.

Dependable Warranty handled directly by Style Crest's HVAC Warranty Team, offering the most competitive warranty coverage and service, in the industry.



Tube-in-Fin Coil



Cutaway of FitRight™ Fitting



Line Set w/FitRight Fittings



14 SEER AC AccuCharge Split Systems

Nominal Tons ¹	Old SKU	Old AHRI Model	New SKU	New AHRI Model	Item Wt.	Ship Wt.	Sound
2	RSC1424	RS4QE-024KB	RSCQ244	RSA1QE4M1RN24K	123 lbs	138 lbs	72 dB
2.5	RSC1430	RS4QE-030KB	RSCQ304	RSA1QE4M1RN30K	146 lbs	167 lbs	73 dB
3	RSC1436	RS4QE-036KA	RSCQ364	RSA1QE4M1SN36K	156 lbs	179 lbs	79 dB
3.5	RSC1442	RS6QF-042K	RSCQ424	RSA1QE4M1SN42K	195 lbs	219 lbs	79 dB
4	RSC1448	RS6QF-048K	RSCQ484	RSA1QE4M1SN48K	195 lbs	219 lbs	75 dB

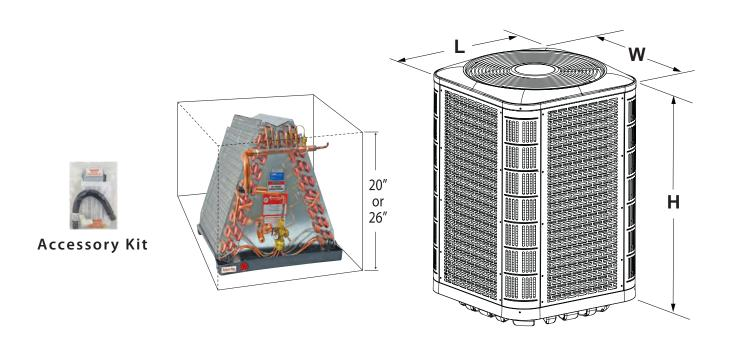
¹⁾ Refer to AHRI listings for actual capacities and performance data.

New SKU	Ship L	Ship W	Ship H	Suction Line Ø	Liquid Line Ø	Item L	Item W	Item H	Min. Pad Size
RSCQ244	27 ½"	27 ½"	35"	3/4"	3/8"	23 ¾"	23 ¾"	32 ½"	24" x 24"
RSCQ304	35 ½"	35 ½"	31"	3/4"	3/8"	31 ¾"	31 ¾"	29 ¼"	32" x 32"
RSCQ364	35 ½"	35 ½"	39"	3/4"2	3/8"	31 ¾"	31 ¾"	37 ¼"	32" x 32"
RSCQ424	35 ½"	35 ½"	43"	7/8"	3/8"	31 ¾"	31 ¾"	41 ¼"	32" x 32"
RSCQ484	35 ½"	35 ½"	43"	7/8"	3/8"	31 ¾"	31 ¾"	41 ¼"	32" x 32"

²⁾ Line set vapor line increases to %" over 24 ft equivalent length.

Tube-in-Fin Indoor (Evaporator) A-Coil Matches - TXV

Nominal Tons ¹	Condenser SKU	Coil SKU	AHRI Cert #	Coil H	Min. Cab. H
2	RSCQ244	1836M4A	201841639	18"	20"
2.5	RSCQ304	1836M4A	201841638	18"	20"
3	RSCQ364	1854M4A	201841634	18 ½"	20"
3.5	RSCQ424	1854M4A	201841632	18 ½"	20"
4	RSCQ484	1847M4A	201841631	22 ½"	26"
4	RSCQ484	187848M4A	201974567	19 1/2"	20"



Note: A furnace blower upgrade and/or TDR may also be required to achieve the desired output performance.



14 SEER HP AccuCharge® Split Systems

Features and Benefits

New Corner-Post Design with louvered panels that are easily removed for service, while protecting the coils from yard debris and extreme weather.

Improved Composite Drain Pan design has more drainage holes for condensation evacuation and molded stops to prevent coil shifting, all in 1 of 2 standardized footprints.

Corner-post Packaging creates a gap around the entire unit, minimizing pressure on the unit structure and contact with the carton, so your unit arrives safely to the customer.

Micro-Channel Coils featuring parallel-flow aluminum tubes, superior corrosion protection and more efficient heat transfer surface.

Dependable Warranty handled directly by Style Crest's HVAC Warranty Team, offering the most competitive warranty coverage and service, in the industry.



Micro-Channel AccuCharge® Coil



Cutaway of FitRight™ Fitting



Line Set w/FitRight Fittings

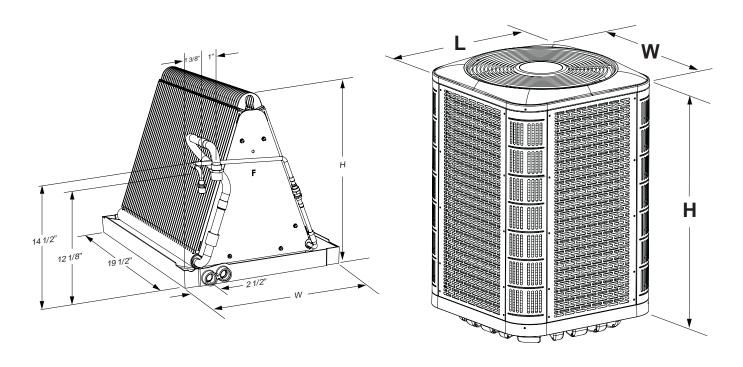


14 SEER HP AccuCharge Split Systems

Nominal Tons ¹	Old SKU	Old AHRI Model	New SKU	New AHRI Model	Item Wt.	Ship Wt.	Sound
2	RSH1424	RT4QE-024KA	RSHQ244	RSH1QE4M1SP24K	192 lbs	203 lbs	75 dB
2.5	RSH1430	RT4QE-030KA	RSHQ304	RSH1QE4M1SP30K	208 lbs	220 lbs	75 dB
3	RSH1436	RT4QE-036KA	RSHQ364	RSH1QE4M1SP36K	212 lbs	225 lbs	76 dB
3.5	RSH1442	RT4QE-042KA	RSHQ424	RSH1QE4M1SP42K	232 lbs	245 lbs	79 dB
4	RSH1448	RT4QE-048KA	RSHQ484	RSH1QE4M1SP48K	234 lbs	247 lbs	79 dB

¹⁾ Refer to AHRI listings for actual capacities and performance data.

New SKU	Ship L	Ship W	Ship H	Suction Line Ø	Liquid Line Ø	ltem L	Item W	Item H	Min. Pad Size
RSHQ244	35 ½"	35 ½"	35"	3/4"	3/8"	31 ¾"	31¾"	33 ¼"	32" x 32"
RSHQ304	35 ½"	35 ½"	43"	3/4"	3/8"	31 3/4"	31¾"	41 ¼"	32" x 32"
RSHQ364	35 ½"	35 ½"	47"	7/8"	3/8"	31 ¾"	31¾"	45 1/4"	32" x 32"
RSHQ424	35 ½"	35 ½"	47"	7/8"	3/8"	31 3/4"	31¾"	45 1/4"	32" x 32"
RSHQ484	35 ½"	35 ½"	47"	7/8"	3/8"	31 ¾"	31 ¾"	45 ¼"	32" x 32"



Micro-Channel Indoor (Evaporator) A-Coil Matches - TXV

Nominal Tons ¹	Condenser SKU	Coil SKU	AHRI Cert #	Coil H	Min. Cab.H
2	RSHQ244	C8QAMX24U-B	10615839	18"	20"
2.5	RSHQ304	C8QAMX30U-B	10615840	18"	20"
3	RSHQ364	C8QAMX36U-B	10615841	18"	20"
3.5	RSHQ424	C8QAMX42U-B	10615842	25"	26"
4	RSHQ484	C8QAMX49U-B	10615843	29"	31"

Note: A furnace blower upgrade and/or TDR may also be required to achieve the desired output performance.

AccuCharge® Line Sets & Stubs

Acc	AccuCharge (R-410A) Split System Line Sets								
Line Set SKU	Line Length	Liquid Line Ø	Suction Line Ø	Suction Insulation					
4463Q1531	15 ft	3/8"	3/4"	3/8"					
4463Q2031	20 ft	3/8"	3/4"	3/8"					
4463Q2531	25 ft	3/8"	3/4"	3/8"					
4463Q3031	30 ft	3/8"	3/4"	3/8"					
4463Q4031	40 ft	3/8"	3/4"	3/8"					
4463Q5031	50 ft	3/8"	3/4"	3/8"					
4473Q1531	15 ft	3/8"	7/8"	3/8"					
4473Q2031	20 ft	3/8"	7/8"	3/8"					
4473Q2531	25 ft	3/8"	7/8"	3/8"					
4473Q3031	30 ft	3/8"	7/8"	3/8"					
4473Q4031	40 ft	3/8"	7/8"	3/8"					
4473Q5031	50 ft	3/8"	7/8"	3/8"					
4473Q7031	70 ft	3/8"	7/8"	3/8"					

Sweat Fit to FitRight™ Stub Kits							
Line Set SKU	Fauinment Use						
4563Q1101	Indoor Only	3/8"	3/4"				
4563Q1201	Both - Indoor & Outdoor	3/8"	3/4"				
4563Q2201	Outdoor Only	3/8″	3/4"				
4573Q1101	Indoor Only	3/8″	7/8"				
4573Q1201	Both - Indoor & Outdoor	3/8″	7/8"				
4573Q2201	Outdoor Only	3/8″	7/8"				






Indoor Stub Kit

Outdoor Stub Kit

Condenser FitRight Fittings



Indoor Coil FitRight Fittings

Connected FitRight Fittings Cutaway View

Notes



13 SEER AC Sweat Fit Split Systems

Features and Benefits

New Corner-Post Design with louvered panels that are easily removed for service, while protecting the coils from yard debris and extreme weather.

Improved Composite Drain Pan design has more drainage holes for condensation evacuation and molded stops to prevent coil shifting, all in 1 of 2 standardized footprints.

Corner-post Packaging creates a gap around the entire unit, minimizing pressure on the unit structure and contact with the carton, so your unit arrives safely to the customer.

Dependable Warranty handled directly by Style Crest's HVAC Warranty Team, offering the most competitive warranty coverage and service, in the industry.

13 SEER can only be installed in the Northern DOE Region



Tube-in-Fin Coil





13 SEER AC Sweat Fit Split Systems

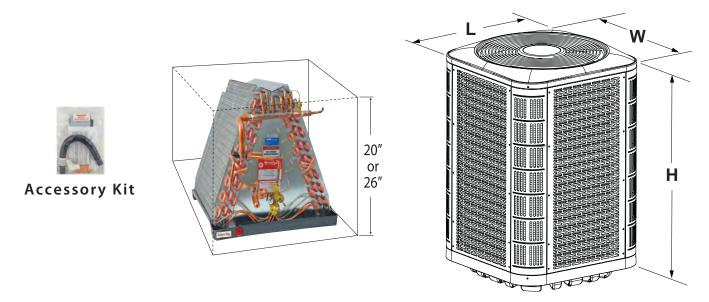
Nominal Tons ¹	Old SKU	Old AHRI Model	New SKU	New AHRI Model	Item Wt.	Ship Wt.	Sound
1.5	Not Offered	Not Offered	RSCS183	RSA1BD4M1SN18K	113 lbs	126 lbs	74 dB
2	RS4BD-024K	RS4BD-024KB	RSCS243	RSA1BD4M1SN24K	114 lbs	127 lbs	74 dB
2.5	RS4BD-030K	RS4BD-030KB	RSCS303	RSA1BD4M1SN30K	119 lbs	130 lbs	74 dB
3	RS4BD-036K	RS4BD-036KB	RSCS363	RSA1BD4M1SN36K	123 lbs	137 lbs	76 dB
3.5	RS4BD-042KB	RS4BD-042KB	RSCS423	RSA1BD4M1SN42K	173 lbs	194 lbs	79 dB
4	RS4BD-048KB	RS4BD-048KB	RSCS483	RSA1BD4M1SN48K	175 lbs	196 lbs	78 dB

¹⁾ Refer to AHRI listings for actual capacities and performance data.

New SKU	Ship L	Ship W	Ship H	Suction Line Ø	Liquid Line Ø	Item L	Item W	Item H	Min. Pad Size
RSCS183	27 ½"	27 ½"	27"	3/4"	3/8"	23 ¾"	23 ¾"	24 ½"	24" x 24"
RSCS243	27 ½"	27 ½"	27"	3/4"	3/8"	23 ¾"	23 ¾"	24 ½"	24" x 24"
RSCS303	27 ½"	27 ½"	31"	3/4"	3/8"	23 ¾"	23 ¾"	28 ½"	24" x 24"
RSCS363	27 ½"	27 ½"	31"	3/4"2	3/8"	23 ¾"	23 ¾"	28 ½"	24" x 24"
RSCS423	35 ½"	35 ½"	31"	7/8"	3/8"	31¾"	31 ¾"	29 ¼"	32" x 32"
RSCS483	35 ½"	35 ½"	31"	7/8"	3/8"	31 ¾"	31 ¾"	29 ¼"	32" x 32"

Tube-in-Fin Indoor (Evaporator) A-Coil Matches - TXV

Nominal Tons ¹	Condenser SKU	Coil SKU	AHRI Cert #	Coil H	Min. Cab. H
1.5	RSCS183	1836S4A	201853341	18"	20"
2	RSCS243	1836S4A	10619408	18"	20"
2.5	RSCS303	1836S4A	10619407	18"	20"
3	RSCS363	1854S4A	10619406	18 ½"	20"
3.5	RSCS423	1854S4A	10619403	18 ½"	20"
4	RSCS483	1847S4A	201841653	22 ½"	26"
4	RSCS483	187848S4A	201974564	19 ½"	20"



Note: A furnace blower upgrade and/or TDR may also be required to achieve the desired output performance.



14 SEER AC Sweat Fit Split Systems

Features and Benefits

New Corner-Post Design with louvered panels that are easily removed for service, while protecting the coils from yard debris and extreme weather.

Improved Composite Drain Pan design has more drainage holes for condensation evacuation and molded stops to prevent coil shifting, all in 1 of 2 standardized footprints.

Corner-post Packaging creates a gap around the entire unit, minimizing pressure on the unit structure and contact with the carton, so your unit arrives safely to the customer.

Dependable Warranty handled directly by Style Crest's HVAC Warranty Team, offering the most competitive warranty coverage and service, in the industry.



Tube-in-Fin Coil





14 SEER AC Sweat Fit Split Systems

Nominal Tons ¹	Old SKU	Old AHRI Model	New SKU	New AHRI Model	Item Wt.	Ship Wt.	Sound
1.5	Not Offered	Not Offered	RSCS184	RSA1BE4M1SN18K	123 lbs	137 lbs	74 dB
2	RS4BE-024K	RS4BE-024KA	RSCS244	RSA1BE4M1SN24K	128 lbs	143 lbs	74 dB
2.5	RS4BE-030K	RS4BE-030KA	RSCS304	RSA1BE4M1SN30K	148 lbs	169 lbs	75 dB
3	RS4BE-036K	RS4BE-036KA	RSCS364	RSA1BE4M1SN36K	165 lbs	188 lbs	78 dB
3.5	RS6BF-042KB	RS6BF-042K	RSCS424	RSA1BE4M1SN42K	197 lbs	222 lbs	78 dB
4	RS6BF-048KB	RS6BF-048K	RSCS484	RSA1BE4M1SN48K	197 lbs	221 lbs	78 dB
5	Not Offered	Not Offered	RSCS604	RSA1BE4M1SN60K	213 lbs	238 lbs	78 dB

¹⁾ Refer to AHRI listings for actual capacities and performance data.

New SKU	Ship L	Ship W	Ship H	Suction Line Ø	Liquid Line Ø	Item L	Item W	Item H	Min. Pad Size
RSCS184	27 ½"	27 ½"	31"	3/4 "	3/8"	23 ¾"	23 ¾"	28 ½"	24" x 24"
RSCS244	27 ½"	27 ½"	35"	3/4"	3/8"	23 ¾"	23 ¾"	32 ½"	24" x 24"
RSCS304	35 ½"	35 ½"	31"	3/4"	3/8"	31 ¾"	31 ¾"	29 ¼"	32" x 32"
RSCS364	35 ½"	35 ½"	39"	3/4 " 2	3/8"	31 ¾"	31 ¾"	37 ¼"	32" x 32"
RSCS424	35 ½"	35 ½"	43"	7/8"	3/8"	31 ¾"	31 ¾"	41 ¼"	32" x 32"
RSCS484	35 ½"	35 ½"	43"	7/8"	3/8"	31 ¾"	31 ¾"	41 ¼"	32" x 32"
RSCS604	35 ½"	35 ½"	47"	7/8"3	3/8"	31 ¾"	31 ¾"	45 ¼"	32" x 32"

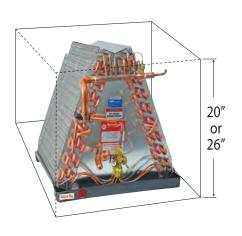
²⁾ Line set vapor line increases to %" over 24 ft equivalent length.

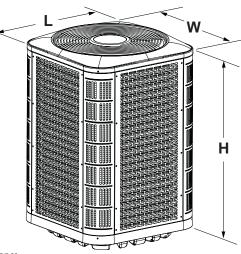
Tube-in-Fin Indoor (Evaporator) A-Coil Matches - TXV

Nominal Tons ¹	Condenser SKU	Coil SKU	AHRI Cert #	Coil H	Min. Cab. H
1.5	RSCS184	1836S4A	201853340	18"	20"
2	RSCS244	1836S4A	10619416	18"	20"
2.5	RSCS304	1836S4A	10619415	18"	20"
3	RSCS364	1854S4A	10619414	18 ½"	20"
3.5	RSCS424	1854S4A	10619411	18 ½"	20"
4	RSCS484	1847S4A	201841640	22 ½"	26"
4	RSCS484	187848S4A	201974568	19 ½"	20"
5	RSCS604	1847S4A	202085608	22 ½"	26"



Accessory Kit





Note: A furnace blower upgrade and/or TDR may also be required to achieve the desired output performance.

³⁾ Line set vapor line increases to 1 $\frac{1}{8}$ " over 24 ft equivalent length.



14 SEER HP Sweat Fit Split Systems

Features and Benefits

New Corner-Post Design with louvered panels that are easily removed for service, while protecting the coils from yard debris and extreme weather.

Improved Composite Drain Pan design has more drainage holes for condensation evacuation and molded stops to prevent coil shifting, all in 1 of 2 standardized footprints.

Corner-post Packaging creates a gap around the entire unit, minimizing pressure on the unit structure and contact with the carton, so your unit arrives safely to the customer.

Dependable Warranty handled directly by Style Crest's HVAC Warranty Team, offering the most competitive warranty coverage and service, in the industry.



Micro-Channel Sweat Fit Coil



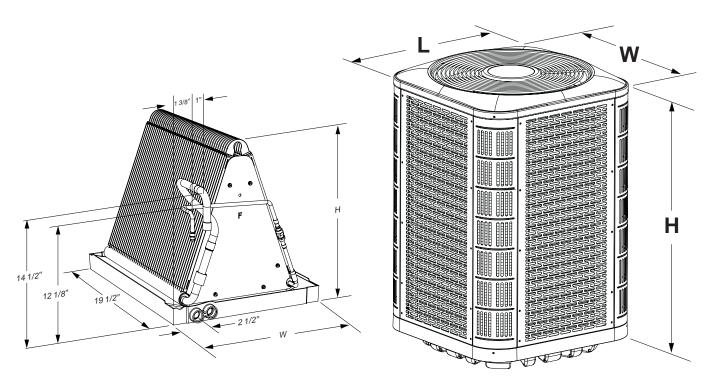


14 SEER HP Sweat Fit Split Systems

Nominal Tons ¹	Old SKU	Old AHRI Model	New SKU	New AHRI Model	ltem Wt.	Ship Wt.	Sound
2	RT4BE-024KA	RT4BE-024KA	RSHS244	RSH1BE4M1SP24K	192 lbs	203 lbs	75 dB
2.5	RT4BE-030KA	RT4BE-030KA	RSHS304	RSH1BE4M1SP30K	208 lbs	220 lbs	75 dB
3	RT4BE-036KA	RT4BE-036KA	RSHS364	RSH1BE4M1SP36K	212 lbs	225 lbs	76 dB
3.5	RT4BE-042KA	RT4BE-042KA	RSHS424	RSH1BE4M1SP42K	232 lbs	245 bs	79 dB
4	RT4BE-048KA	RT4BE-048KA	RSHS484	RSH1BE4M1SP48K	234 lbs	247 lbs	79 dB

¹⁾ Refer to AHRI listings for actual capacities and performance data.

New SKU	Ship L	Ship W	Ship H	Suction Line Ø	Liquid Line Ø	ltem L	Item W	Item H	Min. Pad Size
RSHS244	35 ½"	35 ½"	35"	3/4"	3/8"	31 ¾"	31 ¾"	33 ¼"	32" x 32"
RSHS304	35 ½"	35 ½"	43"	3/4"	3/8"	31 ¾"	31 ¾"	41 ¼"	32" x 32"
RSHS364	35 ½"	35 ½"	47"	7/8"	3/8"	31 ¾"	31 ¾"	45 ¼"	32" x 32"
RSHS424	35 ½"	35 ½"	47"	7/8"	3/8"	31 ¾"	31 ¾"	45 ¼"	32" x 32"
RSHS484	35 ½"	35 ½"	47"	7/8"	3/8"	31 ¾"	31 ¾"	45 ¼"	32" x 32"



Micro-Channel Indoor (Evaporator) A-Coil Matches - TXV

Nominal Tons ¹	Condenser SKU	Coil SKU	AHRI Cert #	Coil H	Min. Cab.H
2	RSHS244	C8DAMX24U-B	10615825	18"	20"
2.5	RSHS304	C8DAMX30U-B	10615830	18"	20"
3	RSHS364	C8DAMX36U-B	10615833	18"	20"
3.5	RSHS424	C8DAMX42U-B	10615837	25"	26"
4	RSHS484	C8DAMX49U-B	10615838	29"	31"

Note: A furnace blower upgrade and/or TDR may also be required to achieve the desired output performance.

Sweat Fit Line Sets

Line Set SKU	Line Length	Liquid Line Ø	Suction Line Ø	Suction Insulation
6463S2041	20 ft	3/8"	3/4"	3/8"
6463S2541	25 ft	3/8"	3/4"	3/8"
6463S3041	30 ft	3/8"	3/4"	3/8"
6463S5041	50 ft	3/8"	3/4"	3/8"
6473S2041	20 ft	3/8"	7/8"	3/8"
6473S2541	25 ft	3/8"	7/8"	3/8"
6473S3041	30 ft	3/8"	7/8"	3/8"
6473S5041	50 ft	3/8"	7/8"	3/8"



Sweat Fit Line Set

Split System Accessories

Mild Weather Kit

Fan Time Delay Kit (TDR)


Required with Some Applications

Start Assist Kit

Provides added starting torque for compressor when low line voltage or high operating temperature







921956 Mild Weather Kit (heat pump operation)

6918.5011 Fan Delay Kit (TDR) 18 Second Delay

912933 Universal Hard-Start Assist

Split System Accessories

Condenser Mounting Kit

Heat Pump Changeover Thermostat

Dual Fuel Kit













1010032 Standard Condenser Hold-down/Mounting Kit

913852 Variable Outdoor Thermostat HP, Temp-sensor

13010004 Dual Fuel Kit for Gas Furnace-HP operation

Heat Pump Riser

Condenser Foundation Brackets





110006 Riser, Heat Pumps, 6", Pad-mount, 1pc

110236 Mounting Brackets, AC/HP, 36" D, Sm Footprint, 2pcs

110242 Mounting Brackets, AC/HP, 42" D, Lrg Footprint, 2pcs



Tube-in-Fin MH Indoor A-Coils (R-410A)

Revolv® MH Indoor (Evaporator) A-Coils are designed exclusively to fit in most new/existing Manufactured Home furnace applications, making them an ideal aftermarket component to complete a home-comfort system.

Features and Benefits

Most Compatible line of Manufactured Housing A-Coils in the industry; already matched with many popular condenser brands and models, including heat pumps. (Consult the AHRI Certified Product Directory for the latest system combinations)

Factory-Installed TXV and Sensor Bulb for quicker installation, suitable for AC & HP applications. **Coil Accessory Kit** includes drain hose and fittings to avoid return trips to the service truck and supply house for field-supplied parts.

Code-Compliant Drain Pan with a 2-opening, dry-type design to prevent standing water that can cause adverse air quality and health effects. A metal drain pan is also available to special order, recommended for oil upflow applications.

UL® Listed and Leak Tested to 500 psig, for leaks and construction-safety, giving the homeowner peace of mind.

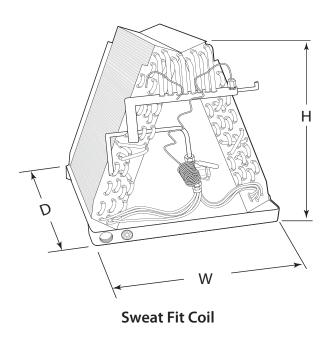
Built-In Strainer for longer component and system service-life.

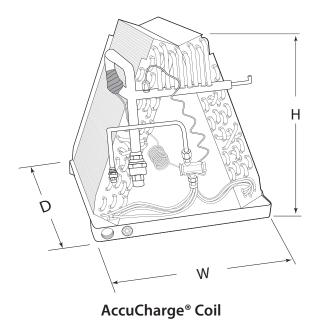


Tube-in-Fin MH Indoor A-Coils (R-410A)

Sweat Fit Coil SKU	AccuCharge° Coil SKU	Coil Rows Count ¹	Face Area	Item D	Item W	Item H
1829S4A		4	4.00 ft ²	19 5/8"	18"	18 ½"
1830S4A		3	3.11 ft ²	19 5/8"	18"	14"
1836S4A	1836M4A	3	4.00 ft ²	19 5/8"	18"	18"
1837S4A		4	4.86 ft ²	20 ½"	18"	20 ½"
1844S4A		4	4.00 ft ²	19 5/8"	18"	18 ½"
1845S4A		3	5.83 ft ²	20 ½"	18"	24"
1847S4A	1847M4A	4	4.89 ft ²	19 5/8"	18"	22 ½"
1851S4A		4	4.83 ft ²	20 ½"	18"	19"
1854S4A	1854M4A	4	4.00 ft ²	19 5/8"	18"	18 ½"
1855S4A		4	4.44 ft ²	19 5/8"	18"	20 ½"
1856S4A		4	5.33 ft ²	19 5/8"	18"	24 ½"
187848S4A	187848M4A	4	4.54 f t ²	19 5/8"	18"	19 ½"

¹⁾ Revolv AccuCharge TIF coils are designed to match with Revolv AccuCharge (quick-connect) Condensers and Line Sets, which drastically reduce installation time





R-410A Indoor (Evaporator) A-coil Accessories

Thermal Expansion Valve Kits



18R72DB0003 Thermal Expansion Valve, 1.5-3 Ton

18R72DB0004 Thermal Expansion Valve, 2.5-5Ton



Revolv® Coil Drain Pan



1899911101 Tube-in-Fin Drain Pan,19 %"D



MH Service Coils

Features and Benefits

Revolv® Service Coils are designed to exclusively replace the indoor A-coil (component) of existing Manufactured Housing air conditioning or heat pump split systems.

Factory-Installed Piston metering device for quick installation. (Refer to condenser manufacturer for appropriate metering-device and sizing.)

Three coil configurations are available to fit a variety of existing applications, which typically meet or exceed original-coil performance when properly selected.

Change just the coil (component) so you don't need to change an entire system.

Nitrogen charged from factory to maintain coil integrity and prevent system contamination.



Accessory Kit



Service coils are exclusively for replacement of a similar A-coil, ALREADY in service. They CANNOT be installed in a new air handler and/or with a new condenser, which constitutes a SYSTEM replacement and must meet current efficiency standards.

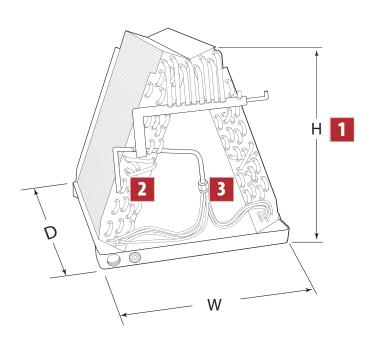
MH Service Coils

Service Coil SKU	Coil Rows Count	Face Area	Piston Size	ltem D	Item W	ltem H
MHSC200T	3	3.11 ft ²	061	19 %"	18"	14"
MHSC300T	3	4.00 ft ²	068	19 %"	18"	18"
MHSC400T	4	4.00 ft ²	073	19 %"	18"	18 ½"

Choosing Your New Service Coil

- Measure the height of the coil being replaced–choose the service coil with the nearest height to the coil you are replacing.

 NOTE: Be certain the new coil has at least the same face area as the original coil.
- Count the number of rows of tubes along one side of the A-coil (normally 2-4 rows). Choose the service coil with the same number of rows as the coil being replaced.
- Use the correct metering device as described in the condenser manufacturer's specifications or installation instructions. You should be able to remove and reuse the metering device used with the old A-coil and install it on the new service coil. Each service coil is shipped with a piston common for many applications.



Manufactured Housing HVAC Accessories

Cool-Only No-Changeover Thermostat



111001 Thermostat Cool-Only

Heat-Only No-Changeover Thermostat



111002 Thermostat Heat-Only

1Ht-1Cl, MCO-Manual Changeover Thermostat



111003 Thermostat-Heat/Cool 5-Wire

1Ht-1Cl MCO 4-Wire/24V Thermostat



02538747000 Thermostat-Heating/ Cooling 4-Wire Pigtail

2Ht-1Cl MCO Digital Programmable Thermostat



111004 Thermostat-Digital
Programmable Heat Pump

2Ht-1Cl MCO Digital Non-Programmable Thermostat



111005 Thermostat-Digital Non-Programmable Heat Pump

1Ht-1Cl MCO Digital Programmable Thermostat



111006 Thermostat-Digital Programmable

1Ht-1Cl MCO Digital Non-Programmable Thermostat



111007 Thermostat-Digital Non-Programmable

2Ht-1Cl MCO/ACO Digital Touch Thermostat



111010 Thermostat-Digital Multifunction, Dual Fuel Capable

Retrofit & Replacement Application Accessories

Replacement Coil BoxUses standard 1"D x 20"W x 24"H filter



Louvered Grille

For Coil Cabinet 13010001



13010001 Coil Box E2-E4-KD, 24 ¾"D x 20"W x 25"H

ECM Blower Kit for AHRI Matches

(Items sold separately)



08250002 ECM Blower Kit, Nortek (for AHRI matches) 08250003 ECM Blower Kit, EB Series (for AHRI matches) 08250004 Wiring Harness, ECM Blower Kit, Nortek

13010002 Coil Grille E2-E4-KD, 20"W x 23"H

Dual Fuel Kit

(Prevents simultaneous heating heating operations)







Dual Fuel Kit, Furnace & HP operation w/ OD T'stat 13010004



14 SEER Packaged Units — ACs & HPs

Features and Benefits

Aluminum Micro-Channel Coils on both indoor and outdoor sides are designed to optimize heat transfer, minimize size & cost, reduce refrigerant volume, and resist formicary corrosion — increasing service-life expectancy.

High-Static Blower utilizes a high-efficiency, 5-speed, fixed-torque, brushless DC ECM. **Compact Footprint and Profile** make the them easy to install and transport, fitting into some of the most aggressive lot lines.

Convenient Service Access to all control components, compressor, evaporator coil, and indoor blower with perimeter high and low service ports.

Optional Electric Heaters from 5-15kW can be field-installed in ACs or HPs.

Filter Drier factory installed on the liquid line to prevent compressor damage. (Bi-flow on HPs) **Industry-First Patented Hot Gas Defrost** ensures quick, complete, worry-free defrost during the heat pump heating cycle to prevent system damage.

Bi-metallic Outdoor Thermostat comes standard with every heat pump.



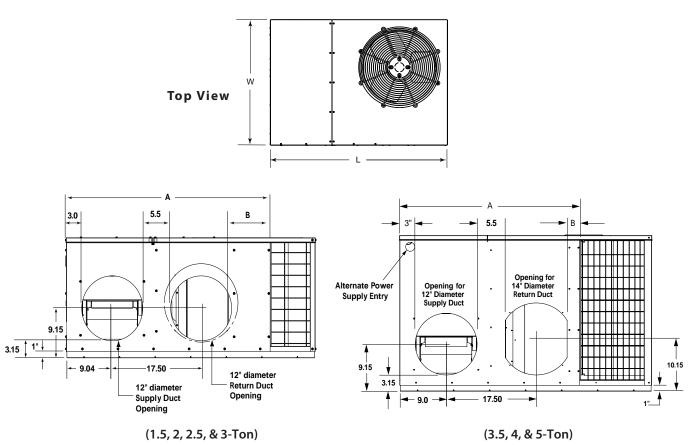
Electric Heater Kit



14 SEER Packaged Unit Specifications

	Packaged Air Conditioners										
Tons Nominal	Unit SKU	AHRI Model #	Item L	ltem W	Item H	Cooling Btuh	MCA	МОСР	Net Wt.	Ship Wt.	
1.5	RPC1418	RP7RE-018K	49"	35"	22.2"	17800	13.2	20 A	226 lbs	238 lbs	
2	RPC1424	RP7RE-024K	49"	35"	22.2"	23800	15.2	20 A	230 lbs	242 lbs	
2.5	RPC1430	RP7RE-030K	49"	35"	22.2"	28400	17.2	25 A	236 lbs	248 lbs	
3	RPC1436	RP7RE-036K	49"	35"	22.2"	35000	25.7	40 A	230 lbs	242 lbs	
3.5	RPC1442	RP7RE-042K	49"	35"	30.2"	40500	29.3	45 A	283 lbs	297 lbs	
4	RPC1448	RP7RE-048K	49"	35"	30.2"	47000	34.2	50 A	286 lbs	300 lbs	
5	RPC1460	RP7RE-X60K	49"	35"	34.2"	56000	38.9	60 A	309 lbs	325 lbs	

	Packaged Heat Pumps										
Tons Nominal	Unit SKU	AHRI Model #	ltem L	ltem W	Item H	Cooling Btuh	Heating Btuh	MCA	МОСР	Net Wt.	Ship Wt.
2	RPH1424	RQ7RE-024K	49"	35"	30.2"	23400	21800	15.3	20 A	263 lbs	277 lbs
2.5	RPH1430	RQ7RE-030K	49"	35"	30.2"	27600	27400	17.3	25 A	267 lbs	281 lbs
3	RPH1436	RQ7RE-036K	49"	35"	30.2"	34600	34800	28.2	45 A	263 lbs	277 lbs
3.5	RPH1442	RP7RE-042K	49"	35"	30.2"	41300	39000	31.9	50 A	274 lbs	288 lbs
4	RPH1448	RQ7RE-048K	63"	35"	38.2"	48000	48000	37.3	60 A	330 lbs	346 lbs
5	RPH1460	RQ7RE-060K	63"	35"	38.2"	55500	56000	42.2	60 A	359 lbs	375 lbs




Rear (Duct) View

Packaged Unit Accessories

Electric Heat Strips

Single Circuit Adapter Jumper-Busbar

Circuit Breaker







H3HK005H-01C Heater Kit, 5kW,

240/1/60

H3HK010H-01C Heater Kit, 10kW,

240/1/60

H3HK015H-01C Heater Kit, 15kW,

240/1/60

3500.378P 4-Pole Single Circuit Adapter (less than 3 breakers)

913554 Circuit Breaker, 1-Phase, 2-Pole, 60 A

Duct Collars





294941 12"Ø Duct Collar

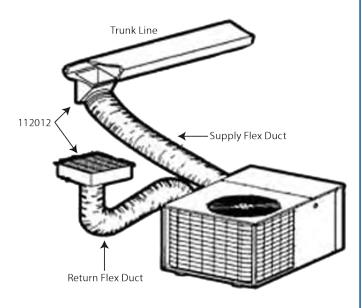
(Sold Separately)

294942 14"Ø Duct Collar

(Sold Separately)

Packaged System Accessories

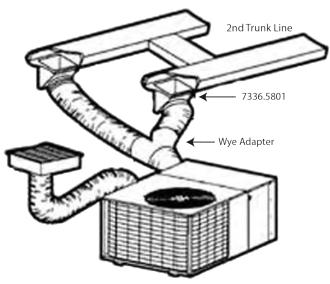
Typical Single Wide Components For Self-contained ACs & HPs



112012 Accessory Kit:

12" x 20" Return Air Box & Grille Washable Return Air Filter 12"Ø Supply Fitting with Damper

Added Double Wide Components For Self-contained ACs & HPs



112012 Accessory Kit (See Single Wide for Included Items)

7336.5801 Tabbed Duct Connector, with Damper, 12"Ø

See Pg 29 Metal Wye Adapter

Supply-Return Kits





112012 Kit, Ret Air Box w/ Filter & 1-Trunk Connector, PUs

7336.5801 Duct Connector w/ Damper, 12"Ø

Return Air Box w/Grille



115012 12" Ø Return Air Box with Grille and Filter

115014 14" Ø Return Air Box with Grille and Filter

111220BRN Grille-Only for Return Air Box

Flex Duct



 1101025
 10" x 25 ft Flex Duct R-4.2

 1101225
 12" x 25 ft Flex Duct R-4.2

 1101425
 14" x 25 ft Flex Duct R-4.2

 1161025
 10" x 25 ft Flex Duct R-6

 1161225
 12" x 25 ft Flex Duct R-6

 1161425
 14" x 25 ft Flex Duct R-6

1181225 12" x 25 ft Flex Duct R-8 (Code) **1181425** 14" x 25 ft Flex Duct R-8 (Code)

Packaged Unit Accessories

Metal Wye Adapters



11121010 12"Ø x 2-10"Ø **11121212** 12"Ø x 2-12"Ø 111412 14"Ø x 2-12"Ø **11141414** 14"Ø x 2-14"Ø

Round Duct Transitions



1112108 Reducer/Increaser 12"Ø-10"Ø 1114128 Reducer/Increaser 14"Ø-12"Ø

Duct Collars



110010 10"Ø Duct Collar w/ Tabs 110120 12"Ø Duct Collar w/ Tabs 110140 14"Ø Duct Collar w/ Tabs

Nylon Drawbands



110225 Drawband 36" Length (50/Package) 110248 Drawband 48" Length (50/Package)

Plastic Pipe Strap



1113038 Plastic, 3/4" x 100 ft Roll, 0.05" Thickness

Metal Pipe Strap



Galvanized 34" x 100 ft Roll, 116507 28 Gauge

Flex Duct Fabric Strap



6014932 Woven Polypropylene Fabric, 1 3/4" x 300 ft

Furnace Backflow Dampers



901083 Backflow Damper, Furnaces-Gas/Oil, 1-Blade (for empty coil box)

902095 Backflow Damper, Furnaces-Gas/Oil, 3-Blade (low profile/no coil box)

Notes



RE9 100% AFUE Electric Furnaces

The RE9 Series electric furnaces are the most advanced electric furnace, uniquely designed for Manufactured Housing, while still adhering to the industry-standard furnace footprint. The larger coil box gives you the peace of mind that you will have enough space to upgrade or add a split system without needing to replace or overhaul your furnace too.

Features and Benefits

RE9D & RE9U Models include a factory-installed coil box eliminating much of the additional field work inherent with competitive models, designed to maximize performance in Up/Downflow applications. **RE9X Models** are an ideal inventory option, since they do *not* include a factory-installed coil box, allowing for the (field-configurable) application flexibility needed in today's replacement market. **AC-Ready 4-Ton Blower** factory-installed to support a central air conditioning or heat pump system. Blower Upgrades allow you to utilize the furnace to its greatest potential with an optional constant torque ECM or 5-Ton PSC blower to suit your application.

Large Coil Box accommodates the highest-efficiency and largest-capacity coils in the Manufactured Home market, today and for years to come.

Auto-Reset Controls and internal circuit breakers protect electronics, ensuring worry-free comfort. **Dependable Warranty** handled directly by Style Crest's HVAC Warranty Team, offering the most competitive warranty coverage and service, in the industry.

HUD Code Compliant - the set of federal standards to which the majority of all Manufactured Homes are still designed and built.





RE9 Electric Furnaces

Unit SKU	Cabinet Configuration
RE9D10C4	Downflow, 31½"H Coil Box
RE9D12C4	Downflow, 31½"H Coil Box
RE9D15C4	Downflow, 31½"H Coil Box
RE9D17C4	Downflow, 31 ½"H Coil Box
RE9D20C4	Downflow, 31 ½"H Coil Box
RE9D23C4	Downflow, 31 ½"H Coil Box

Unit SKU	Cabinet Configuration
RE9U10C4	Upflow, 31 ½"H Coil Box
RE9U12C4	Upflow, 31 ½"H Coil Box
RE9U15C4	Upflow, 31 ½"H Coil Box
RE9U17C4	Upflow, 31 ½"H Coil Box
RE9U20C4	Upflow, 31 ½"H Coil Box
RE9U23C4	Upflow, 31 ½"H Coil Box

Unit SKU	Cabinet Configuration
RE9X10N4	Up/Downflow, No Coil Box
RE9X12N4	Up/Downflow, No Coil Box
RE9X15N4	Up/Downflow, No Coil Box
RE9X17N4	Up/Downflow, No Coil Box
RE9X20N4	Up/Downflow, No Coil Box
RE9X23N4	Up/Downflow, No Coil Box

	Electrical Specifications									
Furnace Model	Supply Circuit	Total Amperes	MCA	МОСР						
RE9*10*4	Single	44.6	56	60 A						
	Single	51.2	64	70 A						
RE9*12*4	Dual "A"	27.1	34	40 A						
	Dual "B"	24.2	30	30 A						
	Single	65.4	82	90 A						
RE9*15*4	Dual "A"	44.6	56	60 A						
	Dual "B"	20.8	26	30 A						
	Single	70.4	88	90 A						
RE9*17*4	Dual "A"	47.9	60	60 A						
	Dual "B"	22.5	28	30 A						
	Single	86.2	108	125 A						
RE9*20*4	Dual "A"	44.6	56	60 A						
	Dual "B"	41.7	52	60 A						
	Single	93.8	117	125 A						
RE9*23*4	Dual "A"	45.5	57	60 A						
	Dual "B"	48.0	60	60 A						

Airflow Data										
		Hi	gh	Med. High		Med. Low		Low		
Fan Speed		4 Ton	No Coil	3.5 Ton	No Coil	3 Ton	No Coil	2.5 Ton	No Coil	
	0.1	1559	1503	1389	1362	1227	1203	923	885	
	0.2	1506	1458	1352	1330	1208	1174	906	863	
Static (ESP)	0.3	1460	1414	1310	1291	1170	1146	880	831	
in W.C.	0.4	1401	1352	1260	1241	1136	1103	845	798	
	0.5	1333	1282	1198	1179	1086	1055	805	758	
	0.6	1251	1208	1133	1113	1027	996	757	707	

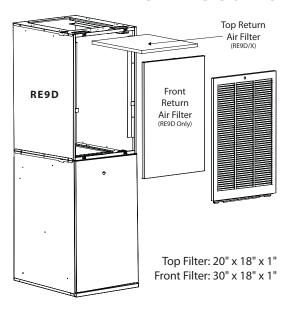
Optional Accessories (Field-Installed)							
Part Number	Description						
902985	5-Ton PSC Blower Upgrade						
1007729	ECM Blower Kit, up to 4-Ton						
1014501	Upflow Stand With Door						
281241	Upflow Stand Replacement Door						
902990	Upflow Duct Connector						
913874	Jumper-Busbar, 4-Pole,1ct Adapter						

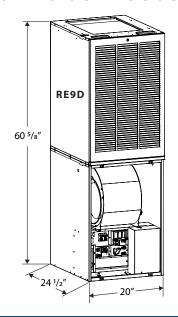
RE9 Performance Data								
Furnace Model	Total Power	Heater Banks	Heating Output	Heating Output¹				
RE9*10*4	10.4 kW	2	10 kW	35 MBH				
RE9*12*4	12.0 kW	2	11.6 kW	41 MBH				
RE9*15*4	15.4 kW	3	15 kW	53 MBH				
RE9*17*4	16.6 kW	3	16.2 kW	57 MBH				
RE9*20*4	20.4 kW	4	20 kW	70 MBH				
RE9*23*4	22.0 kW	4	21.6 kW	75 MBH				

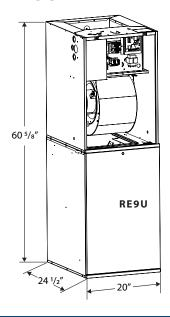
RE9X-Only Optional Accessories (Field-Installed)	
Part Number	Description
902989	Top Grille—Frame (Not Included w/Unit)
903891	Alcove Replacement Downflow Coil Cabinet (Front Return)
1006730	Upflow/Downflow Coil Cabinet w/ Solid Door
1006731	Upflow/Downflow Coil Cabinet w/ Louvered Door (Front Return)

¹⁾ Heating output rated a listed voltage. On High fan speed, tested at 0.3" wc ESP. For outputs at voltages other than 240V, multiply the BTUH rating by the following factors: x 0.92 (230V), x 0.84 (220V), and x 0.75 (208V)

RE9 Electric Furnace Accessories







ECM Blower Upgrade

≤ 4–Ton, X13-Style



5-Ton Blower Upgrade



902985 PSC Blower Upgrade Kit, 5-Ton, 4-Speed

Upflow Stand With Door



1014501 Upflow Stand With Door

ECM Blower Kit

1007729 ECM Blower Upgrade Kit

for AHRI Matches (Items sold separately)





Upflow Duct Connector



902990 Upflow Duct Connector

Replacement Upflow Door

(Included with 1014501)



281241 Replacement Door-Only

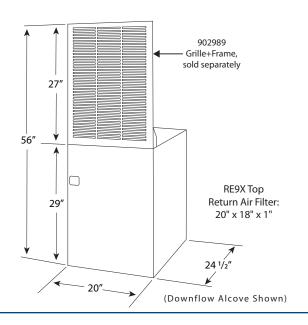
08250002 ECM Blower Kit, Nortek

08250003 ECM Blower Kit, EB Series

08250004 Wiring Harness, ECM

Blower Kit, Nortek

RE9X Electric Furnace Accessories

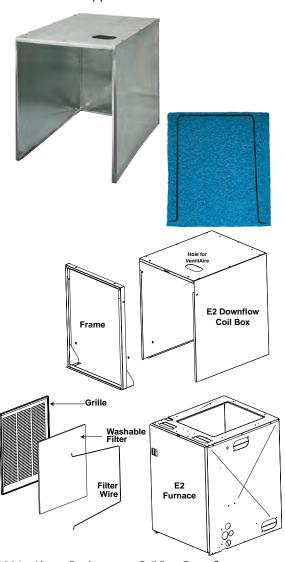


Top Grille & Frame



902989 27"H Top Grille & Frame (Alcove Coil)

Replacement Coil BoxDownflow Alcove Applications



903891 Alcove Replacement Coil Box, Downflow (Use #902989 for grille-door)

Standard Coil Boxes

31.5" Height





1006730 Upflow/Downflow Coil Box w/ Solid Door, 31.5"H

1006731 Downflow/Upflow Coil Box w/ Louvered Door, 31.5"H

(Front Return)



RG7 95% AFUE Single-Stage Gas Furnaces

The most cost-effective high-efficiency downflow gas furnace uniquely designed for Manufactured Housing, still adhering to the industry-standard furnace footprint. This furnace carries CSA certification in the United States and Canada to comply with most any installation specifications, construction-safety, and local codes.

Features and Benefits

Category IV Venting Approval allows for vertical or horizontal direct venting using a two-pipe system for application flexibility. Lower exhaust temperatures allow materials such as 2" or 3" PVC to be used.

Dual Heat Exchangers consisting of a heavy-gauge, aluminized-steel primary and stainless steel secondary, assure a long life.

Easily Convert to LP in just minutes, with the included liquid propane orifices.

Factory-installed Coil Box Models eliminate additional field work, and are exclusively designed to maximize performance in downflow applications.

Furnace-only Models are an ideal stocking option to streamline inventory, but still provide field-configurable application flexibility needed in today's replacement market.

Dependable Warranty handled directly by Style Crest's HVAC Warranty Team, offering the most competitive warranty coverage and service, in the industry.

HUD Code Compliant - the set of federal standards to which the majority of all Manufactured Homes are still designed and built.





Coil Box 911969A (20") or 922594 (26")

Without Coil Box (N)



With Coil Box (C)



RG7 95% AFUE Gas Furnaces

Furnace SKU	AHRI Cert #	Coil Box Included? ¹	Input	Output	AC Blower	Ship Wt.
RG7D45N4	8862048	No, Optional ¹	45 MBH	42.75 MBH	4-Tons	150 lbs
RG7D60N4	8862049	No, Optional ¹	60 MBH	57 MBH	4-Tons	150 lbs
RG7D72N4	8862050	No, Optional ¹	72 MBH	68.4 MBH	4-Tons	155 lbs
RG7D45C4	8862051	Yes, 20"H Coil Box	45 MBH	42.75 MBH	4-Tons	170 lbs
RG7D60C4	8862053	Yes, 20"H Coil Box	60 MBH	57 MBH	4-Tons	170 lbs
RG7D72C4	8862054	Yes, 20"H Coil Box	72 MBH	68.4 MBH	4-Tons	175 lbs

¹⁾ For cooling and heat pump applications, add coil box 911969A (20") or 922594 (26")

Accessories ²						
Part Number Plenum/Connectors						
911969A Coil Box (20" Height)						
922594 Coil Box (26" Height)						
904952	Concentric Vent Kit, 2", RG7					
904953	Concentric Vent Kit, 3", RG7					
904106	Vent Transition Kit					
904953	Concentric Vent Termination Kit (for horizontal and vertical venting)					

²⁾ See pages 41 for additional details and system accessories.

Maximum Direct Vent, Dual-pipe Length (feet)						
Input Inlet & Outlet - 3" Ø Inlet & Outlet - 2" Ø						
45,000	60 ft	30 ft				
60,000	60 ft	30 ft				
72,000	60 ft	30 ft				

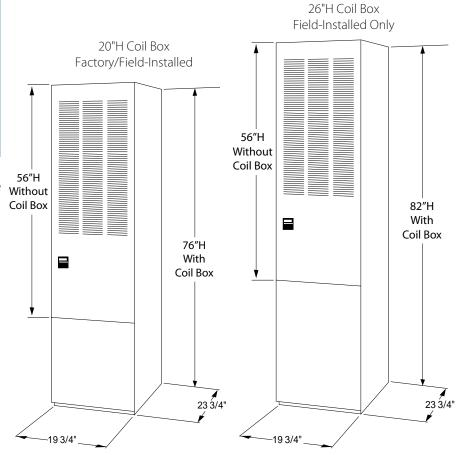
Notes: Approved for both vertical and horizontal direct (2 pipe) venting applications. Subtract 3.5 ft for each additional 3"-90° elbow, where 1 short radius elbow equals 2 long-radius elbows. Do not include termination elbows in a vent-length calculation. For applications exceeding 2,000 ft above sea level, decrease vent-pipe lengths by 8%/1000 ft of altitude.

Materials and Standards					
Pipe Materials ANSI/ASTM					
Schedule 40PVC	D1785				
PVC-DWV	D2665				
SDR-21 & SDR-26	D2241				
ABS-DWV	D2661				
Schedule 40 ABS	F628				
Foam / Cellular Core PVC	F628				

Note: Only the materials listed in the table above are approved for US use; Canadian applications should use ULC S636-approved material.



Concentric Vent Kits





RG1 80% AFUE Gas Furnaces

RG1 Series furnaces are exclusively designed for all sizes of manufactured homes; which are typically installed in a utility room, utility closet, or enclosed in an alcove. They are dedicated downflow and available in AC-adaptable (no coil box) or AC-ready (with a coil box), in a variety of capacities and blower options to meet your heating and cooling needs.

Features and Benefits

Factory-Installed Coil Box Models eliminate additional field work, and are exclusively designed to maximize performance in Downflow applications.

Furnace-Only Models are an ideal stocking option to streamline inventory, but still provide field-configurable application flexibility needed in today's replacement market.

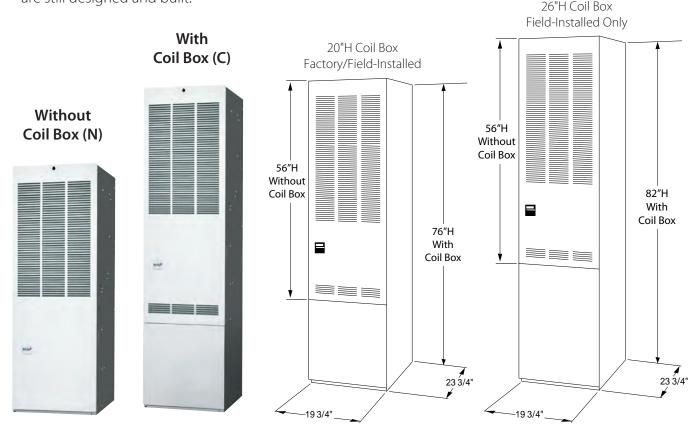
Easily Convert to LP in just minutes, with the included liquid propane orifice.

Multiple AC-Blower Options for quicker addition of central air conditioning or heat pump systems, supporting up to 5-Tons cooling.

Sealed Combustion System vents combustion exhaust gases directly outdoors, while drawing in fresh outside for the burner.

Dependable Warranty handled directly by Style Crest's HVAC Warranty Team, offering the most competitive warranty coverage and service, in the industry.

HUD Code Compliant - the set of federal standards to which the majority of all Manufactured Homes are still designed and built.



RG1 80% AFUE Gas Furnaces

Unit SKU	AHRI Cert #	Coil Box Included? 1	Input	Output	Orifice# Natural Gas	Orifice# LP Gas	AC Blower	Ship Wt.
RG1D56N3	8862024	No, Optional ¹	56 MBH	46 MBH	29	45	3-Tons	152 lbs
RG1D70N3	8862042	No, Optional ¹	70 MBH	57 MBH	24	42	3-Tons	153 lbs
RG1D77N3	8862043	No, Optional ¹	77 MBH	62 MBH	21	40	3-Tons	149 lbs
RG1D90N3	8862044	No, Optional ¹	90 MBH	72 MBH	17	36	3-Tons	151 lbs
RG1D56C3	8862024	Yes, 20"H	56 MBH	46 MBH	29	45	3-Tons	167 lbs
RG1D70C3	8862042	Yes, 20"H	70 MBH	57 MBH	24	42	3-Tons	168 lbs
RG1D77C3	8862043	Yes, 20"H	77 MBH	6 MBH	21	40	3-Tons	164 lbs
RG1D90C3	8862044	Yes, 20"H	90 MBH	72 MBH	17	36	3-Tons	166 lbs
RG1D56N4	8862055	No, Optional ¹	56 MBH	46 MBH	29	45	4-Tons	156 lbs
RG1D70N4	8862056	No, Optional ¹	70 MBH	57 MBH	24	42	4-Tons	157 lbs
RG1D77N4	8862058	No, Optional ¹	77 MBH	62 MBH	21	40	4-Tons	156 lbs
RG1D90N4	8862059	No, Optional ¹	90 MBH	72 MBH	17	36	4-Tons	156 lbs
RG1D56C4	8862055	Yes, 20"H	56 MBH	46 MBH	29	45	4-Tons	171 lbs
RG1D70C4	8862056	Yes, 20"H	70 MBH	57 MBH	24	42	4-Tons	172 lbs
RG1D77C4	8862058	Yes, 20"H	77 MBH	62 MBH	21	40	4-Tons	171 lbs
RG1D90C4	8862059	Yes, 20"H	90 MBH	72 MBH	17	36	4-Tons	171 lbs

¹⁾ For cooling and heat pump applications on no box models, add coil box 911969A (20") or 922594 (26")

RG1 80% AFUE Gas Furnace Accessories²

Part Number	Description
901987A	Duct Conn,11 ¼" x 13 ½" x %" (12/Carton)
901988A	Duct Conn,11 ¼" x 13 ½" x 2" (12/Carton)
901989A	Duct Conn, 11 ¼" x 13 ½" x 4 ¼" (6/Carton)
901990A	Duct Conn, 11 ¼" x 13 ½" x 6 ¼" (6/Carton)
901991A	Duct Conn, 11 ¼" x 13 ½" x 8 ¼" (4/Carton)
901992A	Duct Conn, 11 ¼" x 13 ½" x 10 ¼" (3/Carton)
901993A	Duct Conn, 11 ¼" x 13 ½" x 12 ¼" (3/Carton)
911969A	20"H Indoor (Evaporator) A-Coil Box
922594	26"H Indoor (Evaporator) A-Coil Box
901083	Furnace Backflow Damper, w/Coil Box, 1-Blade
902095	Furnace Backflow Damper, No Coil Box, 3-Blade
903890 5-Ton Blower Upgrade, PSC, 4-Speed	
903413	4-Ton Blower Kit, PSC, 4-Speed

Part Number	Description
903662	Roof Jack, 2/12 Pitch, 21"-35" Extension, Alum.
903663	Roof Jack, 2/12 Pitch, 27"-47" Extension, Alum.
903664	Roof Jack, 2/12 Pitch, 35"-63" Extension, Alum.
920638	Roof Jack, 2/12 Pitch, 51"-95" Extension, Alum.
903678A	Roof Jack, 4/12 Pitch, 27"-47" Extension, Alum.
903665A	Roof Jack, 4/12 Pitch, 35"-63" Extension, Alum.
903666A	Roof Jack, 4/12 Pitch, 51"-95" Extension, Alum.
903659	Roof Jack, 0/12 Pitch, 21"-35" Extension, Alum.
903660	Roof Jack, 0/12 Pitch, 27"-47" Extension, Alum.
903893	Roof Wedge-Flashing, 2 ½" x 12" (4/Carton)
903894	Roof Wedge-Flashing, 3" x 12" (4/Carton)
903895	Roof Wedge-Flashing, 4" x 12" (2/Carton)
902521	Ceiling Rings, 2 piece, Adjustable

²⁾ See pages 41-42 for additional system accessories and details.







PSC Blower Upgrade Roof Wedge

Roof Jack



M5SB 83% AFUE Oil Furnaces

M5SB Series furnaces are exclusively designed for all sizes of manufactured homes; which are typically installed in a utility room, utility closet, or enclosed in an alcove. They are dedicated downflow and available in AC-adaptable (no coil box) or AC-ready (with a coil box), with a variety of blower options to meet your heating and cooling needs.

Features and Benefits

Factory-installed Coil Box Models eliminate additional field work, and are exclusively designed to maximize performance in Downflow applications.

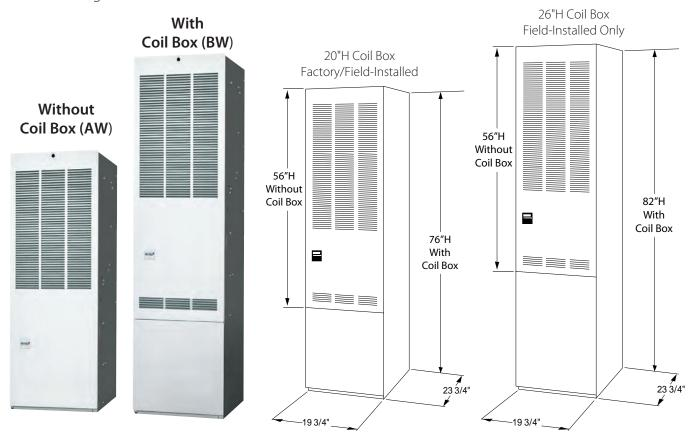
Furnace-only Models are an ideal stocking option to streamline inventory, but still provide field-configurable application flexibility needed in today's replacement market.

Multiple AC-Blower Options for quicker addition of central air conditioning or heat pump systems, supporting up to 5-Tons cooling.

Sealed Combustion System vents combustion exhaust gases directly outdoors, while drawing in fresh outside for the burner.

Dependable Warranty handled directly by Style Crest's HVAC Warranty Team, offering the most competitive warranty coverage and service, in the industry.

HUD Code Compliant - the set of federal standards to which the majority of all Manufactured Homes are still designed and built.



M5SB 83% AFUE Oil Furnaces

New Furnace SKU	Old Revolv® Model-SKU	AHRI Model #	AHRI Cert #	Coil Box Included?	Ship Wt.
M5SB-066A-AW	Not Offered	M5SB 066A AW	201703984	No, Optional ¹	151 lbs
M5SB-086A-AW	Not Offered	M5SB 086A AW	201703989	No, Optional ¹	158 lbs
M5SB-066A-BW	R01D66C3	M5SB 066A BW	201703984	Yes, 20"H	165 lbs
M5SB-086A-BW	R01D86C3	M5SB 086A BW	201703989	Yes, 20"H	173 lbs

¹⁾ For cooling and heat pump applications on no coil box models (-AW), add coil box 911969A (20") or 922594 (26")

Specifications							
Furnace SKU	Input	Output	E.S.P.	Motor HP	Motor FLA	AC Blower	AFUE
M5SB-066A-AW	66 MBH	56 MBH	0.3" WC	1/4 HP	6 A	3-Tons	83%
M5SB-086A-AW	86 MBH	73 MBH	0.3 "WC	1/4 HP	6 A	3-Tons	83%
M5SB-066A-BW	66 MBH	56 MBH	0.3 "WC	1/4 HP	6 A	3-Tons	83%
M5SB-086A-BW	86 MBH	73 MBH	0.3 "WC	1/4 HP	6 A	3-Tons	83%

M5SB 83% AFUE Oil Furnace Accessories²

Part Number	Description
901987A	Duct Conn,11 ¼" x 13 ½" x %" (12/Carton)
901988A	Duct Conn,11 ¼" x 13 ½" x 2" (12/Carton)
901989A	Duct Conn, 11 ¼" x 13 ½" x 4 ¼" (6/Carton)
901990A	Duct Conn, 11 ¼" x 13 ½" x 6 ¼" (6/Carton)
901991A	Duct Conn, 11 ¼" x 13 ½" x 8 ¼" (4/Carton)
901992A	Duct Conn, 11 ¼" x 13 ½" x 10 ¼" (3/Carton)
901993A	Duct Conn, 11 ¼" x 13 ½" x 12 ¼" (3/Carton)
911969A	20"H Indoor (Evaporator) A-Coil Box
922594	26"H Indoor (Evaporator) A-Coil Box
901083	Furnace Backflow Damper, w/Coil Box, 1-Blade
902095	Furnace Backflow Damper, No Coil Box, 3-Blade
903890	5-Ton Blower Upgrade, PSC, 4-Speed
903413	4-Ton Blower Kit, PSC, 4-Speed

2)	See pages 41-42	for additional	details and	l system accessories.
----	-----------------	----------------	-------------	-----------------------

Part Number	Description
903662	Roof Jack, 2/12 Pitch, 21"-35" Extension, Alum.
903663	Roof Jack, 2/12 Pitch, 27"-47" Extension, Alum.
903664	Roof Jack, 2/12 Pitch, 35"-63" Extension, Alum.
920638	Roof Jack, 2/12 Pitch, 51"-95" Extension, Alum.
903678A	Roof Jack, 4/12 Pitch, 27"-47" Extension, Alum.
903665A	Roof Jack, 4/12 Pitch, 35"-63" Extension, Alum.
903666A	Roof Jack, 4/12 Pitch, 51"-95" Extension, Alum.
903659	Roof Jack, 0/12 Pitch, 21"-35" Extension, Alum.
903660	Roof Jack, 0/12 Pitch, 27"-47" Extension, Alum.
903893	Roof Wedge-Flashing, 2 ½" x 12" (4/Carton)
903894	Roof Wedge-Flashing, 3" x 12" (4/Carton)
903895	Roof Wedge-Flashing, 4" x 12" (2/Carton)
902521	Ceiling Rings, 2 piece, Adjustable







Roof Wedge



Roof Jack

RG7, RG1 & M5SB Field-Installed Furnace Accessories

Furnace Backflow Dampers



901083 Backflow Damper, Furnace-Gas/Oil, 1-Blade (for empty coil box)

902095 Damper Used Without Coil Cavity



902095 Backflow Damper, Furnace-Gas/Oil, 3-Blade (low profile/no coil box)

Duct Connectors



901987A Duct Conn, 11¼" x 13½" x %" (12/Carton)

901988A Duct Conn, 111/4" x 131/2" x 2" (12/Carton)

901989A Duct Conn, 111/4" x 131/2" x 41/4" (6/Carton)

901990A Duct Conn, 11¼" x 13½" x 6¼" (6/Carton)

901991A Duct Conn, 11¼" x 13½" x 8¼" (4/Carton)

901992A Duct Conn, 11¼" x 13½" x 10¼" (3/Carton)

901993A Duct Conn, 11¼" x 13½" x 12¼" (3/Carton)





Adjustable, 2-piece

20"H Coil Box

Factory or Field-Installed



911969A 20"H Coil Box, RG1-RG7-M5S

902521 Ceiling Rings

26"H Coil Box



922594 26"H Coil Box, RG1-RG7-M5S

Vent Transition Kit

(For RG7 Only)



904106 Vent Transition Kit, 8", RG7

Concentric Vent Kits

(For RG7 Only)



Concentric Vent Kit, 2", PVC 904952 904953 Concentric Vent Kit, 3", PVC

RG1 & M5SB Field-Installed Furnace Accessories

2½"-Slope RJ

4½"1/12"→

5"1/12"→

5½"1/12"→

6"1/12"→

Roof Pitch with

0"-Flat RJ

2"1/12"→

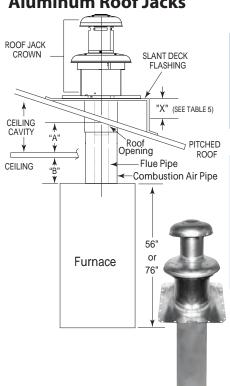
2½"1/12"→

3"1√12"→

3½"1/12"→

51" - 95"

Aluminum Roof Jacks



	4"1⁄12"→		6½"12"→	903895	4"1/12"→		35%"			
)			Roof Jack Flashing / Roof Pitch							
	RJL Range	0"1/12"→		2½"∱/12"→		4"∜12>				
			SKU	SKU			SKU			
	15" - 23"		903658							
	21" - 35"		903659	903662						
	27" - 47"		903660	903663		Ç	903678A			
	35" - 63"			903664		(903665A			

920638

Wedge

903893

903893

903894

903894

- "A"+"B"+"X" = Roof Jack Length.
- "X" is included only if a wedge is used, see table, top right, for values.
- "A" = Roof Height Ceiling Height.
- "B" = Ceiling Height Furnace Height.
- Measure with respect to RJ center-line.
- The calculated Roof Jack Length must be within the "RJL Range" indicated in the table, above right.
- 0/12 Flashing flexes from 0/12 to 1/12.
- 2½/12 Flashing flexes from 1/12 to 4/12.
- 4/12 Flashing flexes from 3/12 to 5/12.

Roof Jack Extensions



901935 Roof Jack Extension 10", Internal 901937 Roof Jack Extension 16", External 903107 Roof Jack Extension 18", Internal

Roof Jack Crown

Wedge Pitch

2½"1/12"→

2½"1/12"→

3"1/12"→

3"1/12"→

"X" Value

21/8"

2½"

2%"

31/4"

903666A



903656 Roof Jack Crown-only

Sloped Roof Wedge



903893 Sloped Roof Wedge,

2½/12 Pitch (4/Carton)

903894 Sloped Roof Wedge,

> 3/12 Pitch (4/Carton)

903895 Sloped Roof Wedge,

4/12 Pitch (2/Carton)

5-Ton Blower Upgrade



903890 PSC Blower Upgrade Kit, 5-Ton, 4-Speed

4-Ton Blower Kit



903413 PSC Blower, 4-Ton, 4-Speed



VMC/A 95% AFUE Premium Gas Furnaces

The highest-quality high-efficiency downflow gas furnace uniquely designed for Manufactured Housing, while still adhering to the industry-standard footprint.

Features and Benefits

VMC Models include a factory-installed coil box that eliminates the (alternative's) additional field work, designed to maximize performance unique to downflow applications.

Energy Star Certified Models include a factory-installed EC Motor.

VMA Models are an ideal option to streamline inventory, since they do *not*

include a factory-installed coil box, which allows for the (field-configurable) application flexibility needed in today's replacement market.

Easily Convert to LP in just minutes, with the included liquid propane orifice.

AC Ready Blowers support up to 4-Tons cooling on a 75 MBH furnace. (~3.5-Tons on 50 MBH).

Durable Dual Heat Exchangers consisting of a 18-gauge, aluminum-coated primary and stainless steel secondary, assure a long life.


Dependable Warranty handled directly by Style Crest's HVAC Warranty Team, backed by a limited *lifetime* heat exchanger warranty.

HUD Code Compliant - the set of federal standards to which the majority of all Manufactured Homes are still designed and built.

VMC With Coil Box

VMA Without Coil Box





4 speed direct drive blower for quiet, efficient operation

Limited lifetime heat exchanger and 5 year parts warranties

VMC/VMA 95% AFUE Gas Furnaces

Furnace Model	Furnace SKU	AHRI Cert # Number	Item Description Gas Furnace	Input	Output	Item L	Item W	Item H	Ship Wt.
VMC1-50DV3N	08540007	7085291	50K-95% -3.5 T-VMC-ES	50 MBH	48 MBH	25 ¾"	18 ¾"	76 1/8"	195 lbs
VMC1-75DV3N	08540008	7085290	75K-95% -4.0 T-VMC-ES	75 MBH	72 MBH	25 ¾"	18 ¾"	76 1/8"	205 lbs
VMC1-50D36N	08540005	7038135	50K-95% -3.5 T-VMC	50 MBH	48 MBH	25 ¾"	18 ¾"	76 1/8"	195 lbs
VMC1-75D36N	08540006	7038136	75K-95% -4.0 T-VMC	75 MBH	72 MBH	25 ¾"	18 ¾"	76 1/8"	205 lbs
VMA3-50D36N	08540003	7038133	50K-95% -3.5 T-VMA	50 MBH	48 MBH	25 ¾"	18″	57″	175 lbs
VMA3-75D36N	08540004	7038134	75K-95% -3.5 T-VMA	75 MBH	72 MBH	25 ¾"	18 "	57″	185 lbs

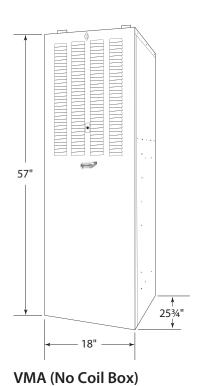
¹⁾ Energy Star Certified Models



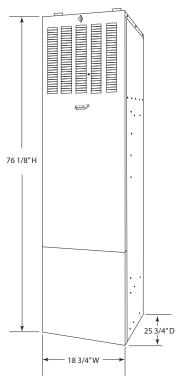
Accessories ²				
Part Number	Description			
08560001	Combustion Base, Gas Furnace, VMA			
08560002	VMC/VMA Concentric Vent Kit With Roof Flashing			
08560005	VMC/VMA Concentric Vent Kit			
08560006	Roof Flashing Kit, VMC/VMA			
08560007	Draft Transition, 3"-Concentric Vent to 4"-Roof Jack			
08560008	Draft Transition, 3"-Concentric Vent to 5"-Roof Jack			
08560009	Roof Jack Close-off, Trimplate Kit, VMC/VMA			
08560003	20"Height Coil Box, Counterflow, VMA			
07540023	Condensate Pump , 115V			



²⁾ See page 45 for additional details and system accessories.







VMC (With Coil Box)

VMC/VMA Gas Furnace Accessories

Roof Flashing Kit

Roof Jack Closeoff

VMA Combustion Base







08560006 Roof Flashing Kit, VMC/A

08560009 Roof Jack Close-off, Trimplate Kit, VMC/A

08560001 Combustion Base, Gas Furnace, VMA-Only

Concentric Vent Kit



08560005 Concentric Vent Kit, 3", VMC/A

Coil Box



08560003 20" Height Coil Box, Counterflow, VMA-Only

Condensate Pump

Tank Capacity 0.50 US Pint High Level Safety Cut-Out 35dBA Max Noise @ 3ft

Draft Transition 4"



08560007 Draft Transition, 3"-Concentric

Vent to 4"-Roof Jack Opening

Draft Transition 5"



08560008 Draft Transition, 3"-Concentric Vent to 5"-Roof Jack Opening



07540023 Condensate Pump, 115V

General HVAC Accessories

AC Disconnect Switch

Three-Piece Construction



598064 Disconnect Switch, Non-fused, 60 Amp

Liquid-Tight Conduit

Flexible, Nonmetallic, Type B



598040 Conduit ½" x 100 ft **598041** Conduit ¾" x 100 ft

Drain Line P-Trap

Creates water seal in condensate line



5015411 3/4" Condensate Drain Trap

Electrical Box Connectors



598042 ½" Straight Connector (25/Carton)

598043 ¾" Straight Connector

(10/Carton)

598045 ½" 90° Elbow Connector

(10/Carton)

598046 3/4" 90° Elbow Connector

(10/Carton)

Metal Floor Registers

Dual-Gate, Airflow Paddles
(Mounting Hardware NOT Included)



11CL48B 4" x 8" Brown

11CL48W 4" x 8" White

11CL410B 4" x 10" Brown

11CL410W 4" x 10" White

11CL412B 4" x 12" Brown

11CL412W 4" x 12" White

Wire-Whip Conduit Kit

HVAC equipment power connections



598079 3/4" x 6 ft, #6 Wire

598077 3/4" x 6 ft, #8 Wire

598071 ½" x 4 ft, #10 Wire

598073 ½" x 6 ft. #10 Wire

Plastic Floor Registers

No Sharp Edges & Dishwasher Safe



1178401 4" x 10" White

(40/Carton)

1178407 4" x 10" Brown

(40/Carton)



General HVAC Accessories

Equipment Mounting Pads









1145583D

1124242D Pad, AC, 24" x 24" x 2", UV Plastic, Black

1124243D Pad, AC, 24" x 24" x 3", UV Plastic, Black

1132323D Pad, AC, 32" x 32" x 3", UV Plastic, Black

1136483D Pad, AC, 36" x 48" x 3", UV Plastic, Black, 2-Piece

1145583D Pad, AC, 45" x 58" x 3", UV Plastic, Gray, 33#

H3652-4 Pad, AC, 36" x 52" x 4", Hurricane–150MPH, Concrete–140#

H3865-4 Pad, AC, 38" x 65" x 4", Hurricane–150MPH, Concrete–170#

1138524HT Pad, AC, 45" x 58" x 4", Hurricane–Class T, Concrete–350#

Draft Cap

Single-Wall Pipe Applications



522086 Draft Cap for 4" Single-Pipe Flue (8/Carton)

522095 Draft Cap for 5" Single-Pipe Flue (8/Carton)

Tabbed Register Collars



11486 Collar, Supply Register, 8"W x 4"L x 6"D (48/Carton)

114106 Collar, Supply Register, 10"W x 4"L x 6"D

(48/Carton)

Metal Flashing



8" x 50 ft Aluminum
 10" x 50 ft Aluminum
 10" x 50 ft Galvanized

Trimmable HVAC Filters





11050001 Filter, Plastic Frame, Woven

Panel, Washable, Trimmable, 17" x 24" (2/Package)

110611 Filter, Spun Plastic,

Washable, 16" x 20", Custom-Trimmable

VMC/A Furnace Filter



07540020 Filter, VMC/A, Washable, Spun Plastic, 24" x 18" x 1"

Disposable Filters



1122515 Filter, Spun Fiberglass, Disposable, 20" x 16" x 1" (12/Carton)

1122517 Filter, Spun Fiberglass,
Disposable, 20" x 20" x 1"
(12/Carton)

General HVAC Accessories

Foam Filters

Permanent Metal Filter

Universal Thermocouple







1162036 Filter, Foam, 36" x 19" x ¼" **1161026** Filter, Foam, 26" x 16" x ¼" **1163054** Filter, Foam, 54" x 19" x ¼" 119401 Filter, Metal Mesh,

Permanent, Washable, 20" x 15½"

1196935689 Filter, Metal Mesh,

Permanent, Washable, 19" x 16", 2-Pieces (Pair)

(80/Carton)

11923 Thermocouple Kit, 30"

Foil Tapes

Cloth Duct TapesGeneral Purpose

Outdoor Changeover Thermostat







(24/Carton)

602609

602857B Black Cloth Duct Tape, UL181,

Black Cloth Duct Tape,

2" x 60 yards (24/Carton)

2" x 60 yards

602603 Silver Cloth Duct Tape,

2" x 60 yards (24/Carton)

111020 Thermostat Outdoor/Single (HPs w/ Furnace)

602000 Foil Tape, UL181, 2" x 60 yards

(16/Carton)

602509 Foil Tape, 2" x 50 yards

(24/Carton)

Thermostats

Single Operation, No-Changeover

- Rugged Snap-Action Contacts
- Adjustable Heat Anticipator
- Bi-Metal Thermometer
- Classic White Color
- 1-Stage, Heat Or Cool Operation



111001 Cool Only Thermostat111002 Heat Only Thermostat

1Ht-1Cl, MCO 5-Wire

- Manual Changeover
- Rugged Snap-Action Contacts
- Adjustable Heat Anticipator
- Bi-Metal Thermometer
- Heat/Cool Model Includes Switching Subbase
- Compatible With Electric Heat Systems
- Classic White Color
- 1-Stage, Heat & Cool Operation



111003 Heat/Cool Thermostat

1Ht-1Cl MCO 4-Wire/24V

- Manual Changeover
- Heating And Cooling 4 Wire 24v
- Rugged Snap-Action Contacts
- Adjustable Heat Anticipator
- Bi-Metal Thermometer
- Classic White Color
- Continuous/Auto-Cycle Fan
- 1-Stage, Heat & Cool Operation



Thermostats

1Ht-1Cl MCO Digital Non-Programmable

- Manual Changeover
- Fossil Fuel Or Electric Heat Compatible
- Large LCD With Backlight
- Selectable Celsius Or Fahrenheit Temperature Display
- Includes B/O Terminal
- Electronic Accuracy
- Furnaces And AC
- · Continuous/Auto-Cycle Fan
- 1-Stage, Heat & Cool Operation



111007 Digital Non Programmable T-Stat 1H/1C

1Ht-1Cl MCO Digital Programmable

- Manual Changeover
- Fossil Fuel Or Electric Heat Compatible
- Large LCD With Backlight
- Celsius Or Fahrenheit Temperature Display
- Includes B/O Terminal
- Electronic Accuracy
- Furnaces And AC
- Continuous/Auto-Cycle Fan
- 1-Stage, Heat & Cool Operation



111006 Digital Programmable T-Stat 1H/1C

2Ht-1Cl MCO Digital Non-Programmable

- Manual Changeover
- Fossil Fuel Or Electric Heat Compatible
- Large LCD With Backlight
- Celsius Or Fahrenheit Temperature Display
- Includes B/O Terminal
- Electronic Accuracy
- Heat Pump Capable
- Continuous/Auto-Cycle Fan



Thermostats

2Ht-1Cl MCO Digital Programmable

- Manual Changeover
- Electric Heat Compatible
- · Large LCD With Backlight
- Celsius Or Fahrenheit Temperature Display
- Includes B/O Terminal
- Electronic Accuracy
- Furnaces & HP Dual Fuel Required
- Heat Pump Capable
- Continuous/Auto-Cycle Fan



111004 Digital Programmable-Stat 2H/1C

2Ht-1Cl MCO/ACO Digital Touch

- Manual Or Auto Changeover Human Or T'stat switches between Heating & Cooling Modes
- Large Easy-To-Read Backlit Touch Screen Display With Easy To Use Setup
- User Selectable Programming 7-Day (5-1-1) with 4
 Time And Temp Settings Per Program
- Maintains Room Temperature +/- 1° F
- Applicable For Single And Multiple-Stage Heat (AC And HP Operation)
- Battery Or Hard-Wired With Battery Backup Operation
- Built In Diagnostic Indicator
- Filter Change Reminder
- Temporary Temperature Override 15 Minute Or 7-Day Vacation Modes
- Dual Fuel Capable, 2-Stage Heating, Gas Furnaces with HP



1,000's of Manufactured Housing Products...

Our distribution centers have the on-hand inventory you need to ensure your customers have access to the products they need.



